FY2023



RHODE ISLAND UNIFIED WORKFORCE DEVELOPMENT EXPENDITURE & PROGRAM REPORT



GOVERNOR'S WORKFORCE BOARD

RHODE ISLAND DEPARTMENT OF LABOR AND TRAINING 1511 Pontiac Avenue, Cranston, RI 02920 | dlt.gwbinfo@dlt.ri.gov | www.gwb.ri.gov | 401-462-8860









Table of Contents

Overview	
About the Unified Workforce Development Expenditure and Program Report (UEP)	4
Definitions	4
FY2023 Statewide Aggregate Workforce Expenditures (All Agencies/Programs)	5
Community College of Rhode Island (CCRI)	
Certified Nursing Assistant	6
Rhode Island College (RIC)	
Behavioral Health Case Management & Apprenticeship Preparation	7
Cardiovascular Disease- Diabetes Management	8
Certificate of Continuing Study in Bookkeeping and Accounting	9
Certificate of Continuing Study in Medical Assistant Training	10
Central Falls High School Tech Team Training	11
Certificate of Continuing Study in Portuguese-English Medical Interpreter Training	12
Certificate of Continuing Study in Public Health Equity Sign Language Interpreter Program	13
Community Health Worker Foundations	14
ESL Contextualized Certificate of Continuing Study in Community Health Worker Training	15
ESL Contextualized Certificate of Continuing Study in Medical Assistant Training	16
ESL Contextualized RI Builders Association Training	17
HIV Certificate Program for Case Managers & Direct Care Staff	18
Navigant Credit Union New Employee Training	19
Oral Health	20
RIC Hub ESL Intensive	21
Rhode Island Commerce Corporation	
Wavemaker Fellowship Program (FY22)	22
Rhode Island Department of Children, Youth, and Families (DCYF)	
Harvest Kitchen Program	23
RI Training School: Landscape Design Program	24
RI Training School: Barbering Program	25
RI Training School: Culinary Program	26
Rhode Island Department of Corrections (DOC)	
Adult Basic Education (ABE)	27
Barbering Program	28
Correctional Industries Employment	29
General Educational Development (GED)	30
Vocational Education Programs	31
Rhode Island Department of Education (RIDE)	
Adult Education	32
Career & Technical Education	33
School District Breakdown	3/

Rhode Island Department of Human Services (DHS)	
Rhode Island Works - Combined Contracts	35
Rhode Island Works - Project Opportunity	36
Rhode Island Works - Support Services	37
Rhode Island Works - Teen & Family Development	38
SNAP - Employment & Training	39
Supported Employment	40
Vocational Rehabilitation	41
Rhode Island Department of Labor and Training (DLT)	
Incumbent Worker Training Grant Program	42
Jobs for Veterans State Grant (JVSG)	43
Migrant & Seasonal Farm Worker Program (MSFW)	44
Non-Traditional Apprenticeship Incentives	45
Nursing Facility Training Grant Program	46
PrepareRI: 8th Grade Career Exploration Fair	47
PrepareRI: High School Summer Internship Program	48
Rapid Response Program (RR)	49
Real Jobs Rhode Island	50
Real Skills for Youth	51
Reemployment Services & Eligibility Assessment Program	52
Senior Community Service Employment Program	53
Trade Adjustment Assistance Program (TAA)	54
WIOA Title I - Adult Program (Greater Rhode Island Local Area)	55
WIOA Title I - Dislocated Worker Program (Greater Rhode Island Local Area)	56
WIOA Title I - Youth Program (Greater Rhode Island Local Area)	57
WIOA Title III - Wagner Peyser Program	58
Work Immersion Program	59
Workplace Accessibility Grant Program	60
Rhode Island Department of Transportation (DOT)	
State Transportation Employment Program (STEP)	61
STEPConnect Program	62
Workforce Solutions of Providence/Cranston	
WIOA Title I - Adult Program (Providence/Cranston Local Area)	63
WIOA Title I - Dislocated Worker Program (Providence/Cranston Local Area)	64
WIOA Title I - Youth Program (Providence/Cranston Local Area)	65

About the Unified Workforce Development Expenditure and Program Report

The Unified Workforce Development Expenditure and Program Report (UEP) is a report on all statewide employment and training programs as defined in Rhode Island General Laws § 42-102-66b)(1), including:

- Information regarding the number of individuals served by each program;
- Demographic information by gender, race, and ethnicity;
- Data regarding the attainment of credentials;
- Other performance information as determined by the Board; and,
- Program expenditures (categorized as State or Federal and Administrative or Program).

Definitions

For the purposes of this report, the following definitions apply:

- Workforce Program A state and/or federally funded program intended to help current or future members of the workforce obtain employment or advance in a career. These include youth initiatives and pipeline development programs, programs that help employers obtain or upskill workers, and learning programs for business owners and entrepreneurs.
- Program Expenditures Expenditures directly related to the provision or implementation of a workforce program, including services to participants and employers. Some examples would be expenditures associated with participant intake, assessment and training, program oversight and performance monitoring, etc.
- Administrative Expenditures Expenditures not directly related to the provision or implementation of a workforce program, including services to participants and employers.
 Some examples would be expenditures associated with accounting, procurement, personnel management, payroll, audits, legal services, etc.
- Total Participants Served The total number of individuals who received some form of assistance through a specific workforce program during FY2023.
- Average Cost Per Participant Served This report provides the average cost per participant served for each program. These costs were calculated by dividing total expenditures by the total participants served.
- **Incumbent Workers** Employed adults who intend to remain and/or advance with the same employer they are currently working for.
- Individuals with Barriers to Employment (this category includes the following groups)
 - New immigrants or refugees
 - Adults with limited English proficiency
 - o Adults who did not graduate from high school or obtain a GED
 - Adults who have never been employed, or who have been unemployed or underemployed for more than six (6) months
 - Individuals with disabilities
 - Veterans
 - Current or aged-out foster youth
 - Justice-involved individuals
 - o Individuals experiencing homelessness or substance use disorder



FY2023 Aggregate Workforce Expenditures ALL AGENCIES / PROGRAMS

Agency	FY23 Federal Expenditures	FY23 State Expenditures	FY23 Total Expenditures	FY23 Total Served*	Average Cost Per Person**
Rhode Island Department of Labor and Training (DLT)	\$27,922,888	\$25,833,435	\$53,756,323	24,819	\$2,166
Rhode Island Department of Human Services (DHS)	\$22,646,993	\$3,673,732	\$26,320,725	10,040	\$2,622
Rhode Island Department of Education (RIDE)	\$6,395,164	\$10,440,000	\$16,835,164	17,269	\$975
Rhode Island Department of Corrections (DOC)	\$131,970	\$3,690,207	\$3,822,177	1,030	\$3,711
Workforce Solutions of Providence/Cranston	\$2,795,723	\$0	\$2,795,723	321	\$8,709
Rhode Island College (RIC)	\$451,729	\$1,108,027	\$1,559,756	324	\$4,814
Rhode Island Commerce Corporation	\$0	\$638,411	\$638,411	116	\$5,504
Rhode Island Department of Transportation (DOT)	\$482,459	\$79,999	\$562,458	1,466	\$384
Rhode Island Department of Children, Youth, and Families (DCYF)	\$96,346	\$229,091	\$325,437	123	\$2,646
Community College of Rhode Island (CCRI)	\$0	\$40,600	\$40,600	28	\$1,450
Totals:	\$60,923,272	\$45,733,502	\$106,656,774	55,536	\$1,920

^{*} Total Number Served may underestimate actual numbers served due to programs with unreported data

^{**} Average Cost per Person Served may overestimate actual costs where programs reported expenditures without reporting the number served



COMMUNITY COLLEGE OF RHODE ISLAND Certified Nursing Assistant

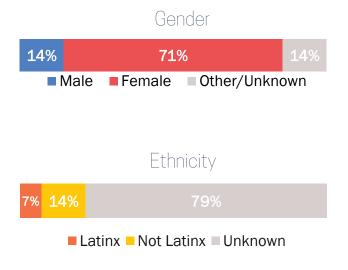
Program Objective(s): Certificate of Completion recognized by the RI Department of Health as completion of an approved nursing assistant training course.

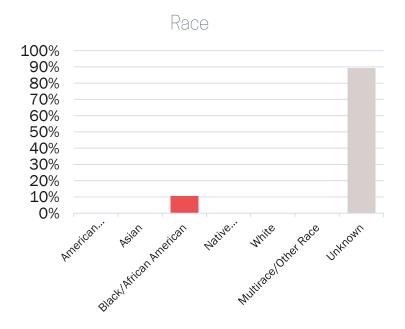
Target Population(s) Served: \boxtimes Unemployed/Underemployed Adults \boxtimes Youth Aged 14-24 \square Individuals with Barriers to Employment \square Incumbent Workers \square Employers \square Other

FY2023 Expenditures				
Federal	State			
Administrative	Administrative			
\$0	\$10,000			
Federal	State			
Program Program				
\$0 \$30,600				
Total: \$40,600				

FY2023 Performance and Outcomes		
Total Participants Served:	28	
Total Participants Completed:	12	
Total Participants Still Active:	0	
Total Participants Obtaining Credentials:	0	
Total Participants Entering Employment:	0	
Average Placement Wage:	Not reported	
Average Cost Per Participant Served:	\$1,450	
Total Unique Employers Benefited:	2	

FY2023 Participant Demographics







Behavioral Health Case Management & Apprenticeship Preparation

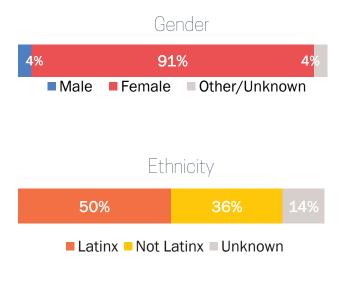
Program Objective(s): The overall goal of this 60-hour Behavioral Health Certificate Program is for front line staff to develop a useful awareness of behavioral health to inform their approach to their work responsibilities within healthcare settings. The training creates a pathway for apprenticeship for up to 16 participants per cohort. Participants who matriculate to become apprentices will receive a \$7500 in addtion to the wages and benefits.

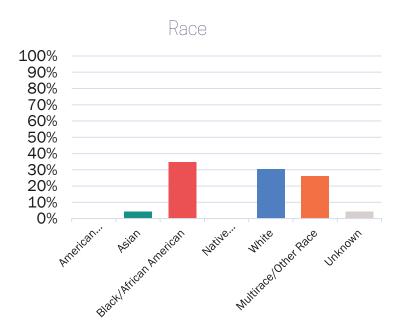
Target Population(s) Served: ⊠ Unemployed/Underemployed Adults □ Youth Aged 14-24 ⊠ Individuals with Barriers to Employment ⊠ Incumbent Workers □ Employers ⊠ Other

FY2023 Expenditures				
Federal	State			
Administrative	Administrative			
\$10,757	\$0			
Federal	State			
Program Program				
\$440,971 \$ 0				
Total: \$451,729				

FY2023 Performance and Outcomes		
Total Participants Served:	22	
Total Participants Completed:	22	
Total Participants Still Active:	0	
Total Participants Obtaining Credentials:	0	
Total Participants Entering Employment:	0	
Average Placement Wage:	Not reported	
Average Cost Per Participant Served:	\$20,533	
Total Unique Employers Benefited:	Not reported	

FY2023 Participant Demographics





Notes: Training data do not extend to average placement wage or unique employers benefitted.



Cardiovascular Disease - Diabetes Management

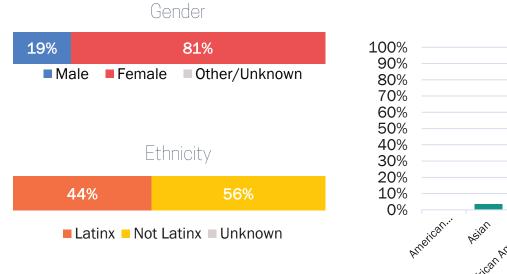
Program Objective(s): The RIC Certificate of Continuing Study (CCS) in Community Health Worker: Cardiovascular-Diabetes Management is designed to build knowledge and skills in the core competency areas established by the RI Certification Board (RICB) and RI Department of .Health. The competency areas are applicable to the roles of CHWs across the full health care workforce. This specialization course will provides supplemental training for certified CHWs. completion of this training is one of the requirements for a specialization certification through the RI Certification Board.

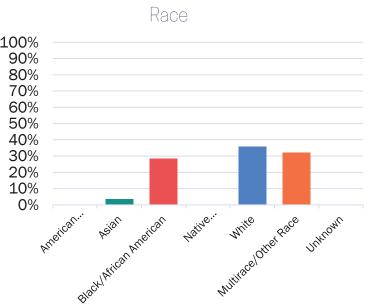
Target Population(s) Served: ⊠ Unemployed/Underemployed Adults □ Youth Aged 14-24 ⊠ Individuals with Barriers to Employment ⊠ Incumbent Workers □ Employers ⊠ Other

FY2023 Expenditures			
Federal	State		
Administrative	Administrative		
\$0 \$8,790			
Federal	State		
Program Program			
\$0 \$43,952			
Total: \$52,742			

FY2023 Performance and Outcomes		
Total Participants Served:	34	
Total Participants Completed:	19	
Total Participants Still Active:	0	
Total Participants Obtaining Credentials:	0	
Total Participants Entering Employment:	0	
Average Placement Wage:	Not reported	
Average Cost Per Participant Served:	\$710	
Total Unique Employers Benefited:	Not reported	

FY2023 Participant Demographics





Notes: Training data do not extend to average placement wage or unique employers benefitted.



RHODE ISLAND COLLEGE CCS - Bookkeeping and Accounting

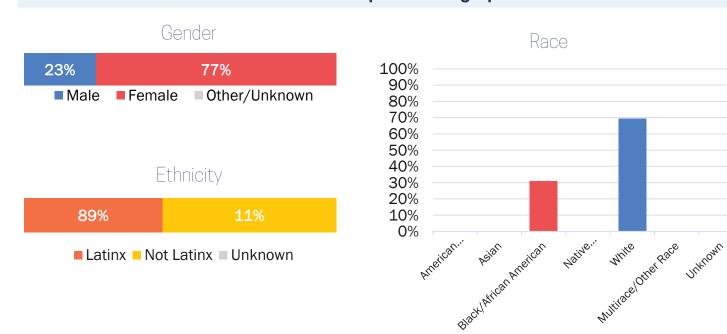
Program Objective(s): The CCS Bookkeeping and Accounting program prepares students for entry level clerical and bookkeeping positions such as accounting clerk, posting clerk, accounts receivable clerk, payroll clerk, or bookkeeper. Students earn 2.4 CEU for 240 hours of instruction and an internship in an industry setting.

Target Population(s) Served: ⊠ Unemployed/Underemployed Adults □ Youth Aged 14-24 □ Individuals with Barriers to Employment □ Incumbent Workers □ Employers □ Other

FY2023 Expenditures			
Federal	State		
Administrative	Administrative		
\$0 \$27,922			
Federal	State		
Program Program			
\$0 \$28,338			
Total: \$56.261			

FY2023 Performance and Outcomes		
Total Participants Served:	13	
Total Participants Completed:	13	
Total Participants Still Active:	0	
Total Participants Obtaining Credentials:	13	
Total Participants Entering Employment:	11	
Average Placement Wage:	Not reported	
Average Cost Per Participant Served:	\$4,328	
Total Unique Employers Benefited:	Not reported	

FY2023 Participant Demographics



Notes: Many of our students are working while attending classes. The number of students that retained employment=5



RHODE ISLAND COLLEGE CCS - Medical Assistant Training

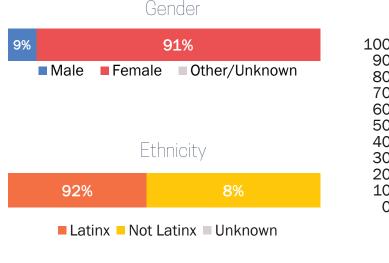
Program Objective(s): The CCS program provides training in clinical, clerical and administrative skills including HIPPA, first aid, CPR, reception, scheduling, medical terminology, charting, testing and basic pharmacology. Students earn 27.0 CEU for 270 hours of training and earn 2.0 college credits (Integrated Education and Training) for an additional 30 for HSCI 105 (2.0 CR HRS). Students also complete a 120 hour minimum internship in a healthcare setting and receive coaching and preparation training for the CCMA exam that can be taken to achieve certification.

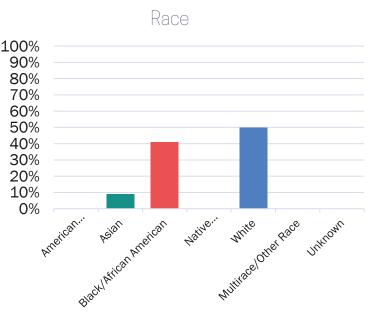
Target Population(s) Served:	□ Unemplo	yed/Underemployed Adul	ts 🗌 Youth A	ged 14-24
\square Individuals with Barriers to E	Employment	☐ Incumbent Workers	☐ Employers	☐ Other

FY2023 Expenditures		
Federal	State	
Administrative	Administrative	
\$0	\$52,688	
Federal	State	
Program	Program	
\$0	\$54,672	
Total: \$107.360		

FY2023 Performance and Outcomes		
Total Participants Served:	23	
Total Participants Completed:	19	
Total Participants Still Active:	0	
Total Participants Obtaining Credentials:	19	
Total Participants Entering Employment:	1<5	
Average Placement Wage:	\$21/hr	
Average Cost Per Participant Served:	\$4,668	
Total Unique Employers Benefited:	<5	

FY2023 Participant Demographics





Notes: Many of our students are working while attending classes. Students that retained employment after completing program which includes new employer=14



RHODE ISLAND COLLEGE Central Falls High School Tech Team Training

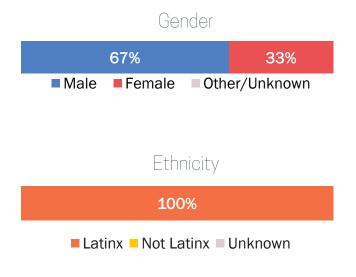
Program Objective(s): Provide introductory and intermediate IT and Helpdesk instruction for new and returning student members of the CFHS Tech Team; soft-skills instruction; career skills support including resume building, professional expectations; leadership training (INTERM); career exploration; job placement and higher education placement for seniors.

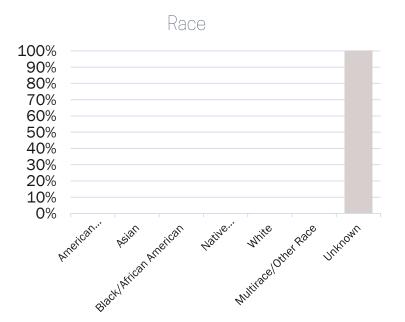
Target Population(s) Served: Unemplo	yed/Underemployed Adul	ts 🛛 Youth A	ged 14-24
☐ Individuals with Barriers to Employment	☐ Incumbent Workers	☐ Employers	☐ Other

FY2023 Expenditures		
Federal	State	
Administrative	Administrative	
\$0	\$829	
Federal	State	
Program Program		
\$0	\$12,024	
Total: \$12.853		

FY2023 Performance and Outcomes		
Total Participants Served:	6	
Total Participants Completed:	6	
Total Participants Still Active:	0	
Total Participants Obtaining Credentials:	6	
Total Participants Entering Employment:	0	
Average Placement Wage:	Not reported	
Average Cost Per Participant Served:	\$2,142	
Total Unique Employers Benefited:	Not reported	

FY2023 Participant Demographics







RHODE ISLAND COLLEGE CCS - Portuguese-English Medical Interpreter

Program Objective(s): Portuguese/English Medical Interpreter Training course that includes the following course components:

- o PART 1 (Semester I: Medical Terminology and Cultural Responsiveness
- PART 2 (Semester II): US healthcare system knowledge, professional responsibility, interpreter ethics. Intensive practice of sight translation, consecutive and simultaneous interpretation.

Students interested in becoming certified medical interpreters must complete both courses. At the end of PART 2 students take the CCHI national certification exam.

Target Population(s) Served: \Box Unemployed/Underemployed Adults \boxtimes Youth Aged 14-24 \Box Individuals with Barriers to Employment \Box Incumbent Workers \Box Employers \boxtimes Other

FY2023 Expenditures		
Federal	State	
Administrative	Administrative	
\$0	\$4,829	
Federal	State	
Program Program		
\$0	\$18,087	
Total: \$22,917		

FY2023 Performance and Outcomes		
Total Participants Served:	9	
Total Participants Completed:	2	
Total Participants Still Active:	0	
Total Participants Obtaining Credentials:	<5	
Total Participants Entering Employment:	0	
Average Placement Wage:	\$0	
Average Cost Per Participant Served:	\$2,546	
Total Unique Employers Benefited:	Not reported	

Notes: Many of our students are working while attending classes. The of students employed is the number of students that retained employment.



CCS-Public Health Equity Sign Language Interpreter Program

Program Objective(s): Students will learn integrated approaches to interpreting in medical, mental health and behavioral health settings. In public health-care systems across the country, inequities exist for the Deaf community. Lack of access to health care and to culturally/linguistically competent professionals are core issues contributing to health outcome disparities. Bridging the cultural and communication gap between the Deaf community and health providers is paramount.

Target Population(s) Served: ☐ Unemplo	yed/Underemployed Adul	lts 🗌 Youth A	ged 14-24
☐ Individuals with Barriers to Employment	☐ Incumbent Workers	☐ Employers	Other

FY2023 Expenditures		
Federal	State	
Administrative	Administrative	
\$0	\$2,435	
Federal	State	
Program	Program	
\$0	\$33,905	
Total: \$36,340		

FY2023 Performance and Outcomes		
Total Participants Served:	6	
Total Participants Completed:	<5	
Total Participants Still Active:	0	
Total Participants Obtaining Credentials:	<5	
Total Participants Entering Employment:	0	
Average Placement Wage:	Not reported	
Average Cost Per Participant Served:	\$6,057	
Total Unique Employers Benefited:	Not reported	

Notes: Many of our students are working while attending classes.



RHODE ISLAND COLLEGE Community Health Worker Foundations

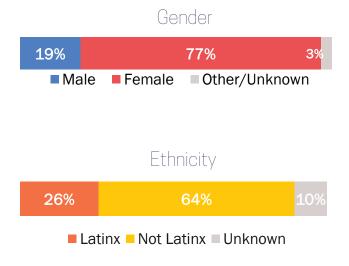
Program Objective(s): The RIC Certificate of Continuing Study (CCS) in Community Health Worker: Foundations is designed to build knowledge and skills in the nine competency areas established by the Department of Labor and Training. The competency areas are applicable to the roles of CHWs across the full health and behavioral health care workforce. This foundations course will provide an entry point for baseline training for prospective CHWs with the intention of developing future specializations. Completion of this training meets one of the requirements for CHW certification through the RI Certification Board. The CHW Certification make a practitioner eligible for medicaid reimbursement for their or an employer's practice.

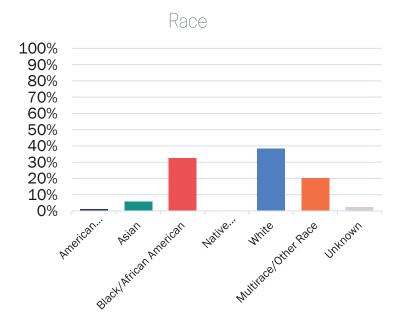
Target Population(s) Served: ⊠ Unemployed/Underemployed Adults □ Youth Aged 14-24 ⊠ Individuals with Barriers to Employment ⊠ Incumbent Workers □ Employers ⊠ Other

FY2023 Expenditures		
Federal	State	
Administrative	Administrative	
\$0	\$70,085	
Federal	State	
Program	Program	
\$0	\$350,425	
Total: \$420,511		

FY2023 Performance and Outcomes		
Total Participants Served:	24	
Total Participants Completed:	14	
Total Participants Still Active:	0	
Total Participants Obtaining Credentials:	0	
Total Participants Entering Employment:	0	
Average Placement Wage:	Not reported	
Average Cost Per Participant Served:	\$17,521	
Total Unique Employers Benefited:	Not reported	

FY2023 Participant Demographics







RHODE ISLAND COLLEGE ESL Contextualized CCS - CHW Training

Program Objective(s): The ESL contextualized CCS program provides non-native English speakers with Community Health Worker training that prepares students for a variety of support roles in community settings, from hospitals to housing agencies to social service organizations including outreach, health education, linkages to programs and services, advocacy, and hands-on enrollment/access assistance for healthcare services. The training emphasizes their role as system navigators who make an important contribution to the goal of health system integration and underscores the need for an informed understanding of the experience, language and/or culture of the populations that they serve.

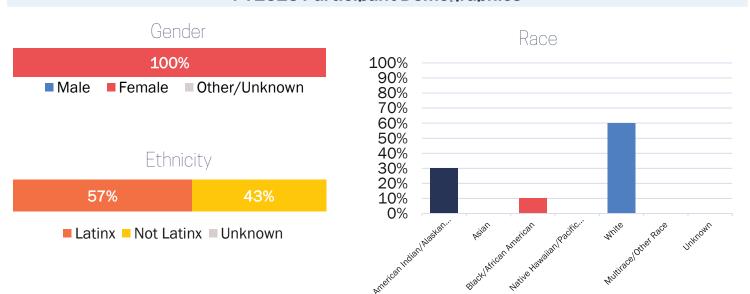
Target Population(s) Served: \boxtimes Unemployed/Underemployed Adults \square Youth Aged 14-24 \square Individuals with Barriers to Employment \square Incumbent Workers \square Employers \boxtimes Other

FY2023 Expenditures		
Federal	State	
Administrative	Administrative	
\$0	\$41,368	
Federal	State	
Program Program		
\$0	\$73,250	
Total: \$114,617		

Total Participants Served:	20
Total Participants Completed:	20
Total Participants Still Active:	20
Total Participants Obtaining Credentials:	20
Total Participants Entering Employment:	<5
Average Placement Wage:	Not reported
Average Cost Per Participant Served:	\$5,731
Total Unique Employers Benefited:	Not reported

FY2023 Performance and Outcomes

FY2023 Participant Demographics



Notes: Many of our students are working while attending classes.



ESL Contextualized CSS - Medical Assistant Training

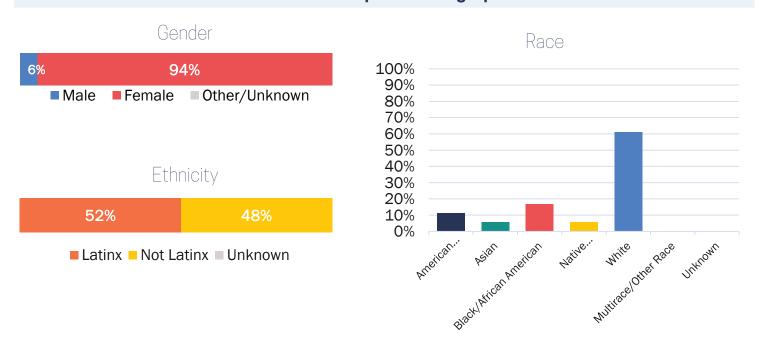
Program Objective(s): The ESL Contextualized CCS program provides non-native English speakers with medical assistant training in clinical, clerical and administrative skills including HIPPA, first aid, CPR, reception, scheduling, medical terminology, charting, testing and basic pharmacology.

Target Population(s) Served: ⊠ Unemployed/Underemployed Adults □ Youth Aged 14-24 □ Individuals with Barriers to Employment □ Incumbent Workers □ Employers ⊠ Other

FY2023 Expenditures		
Federal	State	
Administrative	Administrative	
\$0	\$36,771	
Federal	State	
Program Program		
\$0	\$58,600	
Total: \$95,371		

FY2023 Performance and Outcomes	
Total Participants Served:	18
Total Participants Completed:	15
Total Participants Still Active:	7
Total Participants Obtaining Credentials:	15
Total Participants Entering Employment:	5
Average Placement Wage:	\$24/hr
Average Cost Per Participant Served:	\$5,298
Total Unique Employers Benefited:	Not reported

FY2023 Participant Demographics



Notes: Many of our students are working while attending classes. Students that retained employment after completing program which includes new employer=8



ESL Contextualized RI Builders Association Training

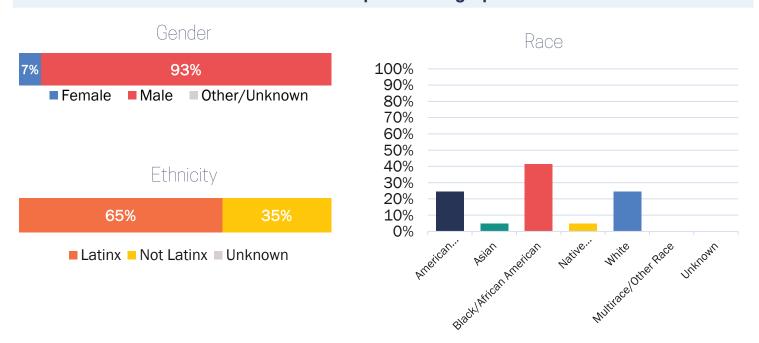
Program Objective(s): Instruction in improving English listening, speaking, reading, writing and pronunciation skills coupled with contextualized vocabulary to prepare participants for careers in carpentry and related trades. Work readiness skills including resume preparation, cover letter writing, job search techniques and interviewing skills.

Target Population(s) Served: ⊠ Unemployed/Underemployed Adults □ Youth Aged 14-24 □ Individuals with Barriers to Employment □ Incumbent Workers □ Employers ⊠ Other

FY2023 Expenditures		
Federal	State	
Administrative	Administrative	
\$0	\$13,789	
Federal	State	
Program	Program	
\$0	\$14,650	
Total: \$28.439		

FY2023 Performance and Outcomes	
Total Participants Served:	42
Total Participants Completed:	35
Total Participants Still Active:	0
Total Participants Obtaining Credentials:	35
Total Participants Entering Employment:	<5
Average Placement Wage:	\$21/hr
Average Cost Per Participant Served:	\$677
Total Unique Employers Benefited:	Not reported

FY2023 Participant Demographics



Notes: Many of our students are working while attending classes. Students that retained employment after completing program which includes new employer: 24 information given RIBA.



HIV Certificate Program for Case Managers & Direct Care Staff

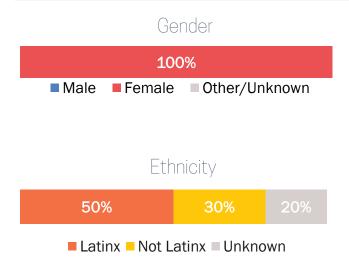
Program Objective(s): This 45-hour certification program represents an entry level curriculum framed in foundational knowledge and skill building to support the preparation of people serving in case management and other direct service roles with the HIV/AIDS community. This training provides specialized training for case managers and other direct service staff serving people living with, at risk for, and impacted by HIV/AIDS. This specialization course will provides supplemental training for certified CHWs. completion of this training is one of the requirements for a specialization certification through the RI Certification Board.

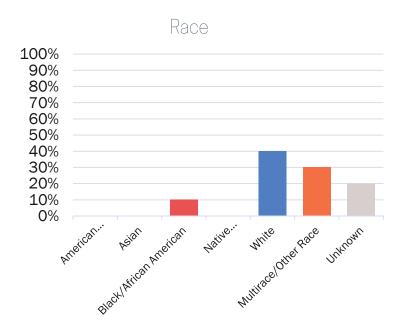
Target Population(s) Served: ⊠ Unemployed/Underemployed Adults □ Youth Aged 14-24 ⊠ Individuals with Barriers to Employment ⊠ Incumbent Workers □ Employers ⊠ Other

FY2023 Expenditures		
Federal	State	
Administrative	Administrative	
\$0	\$16,936	
Federal	State	
Program	<mark>am</mark> Program	
\$0	\$80,925	
Total: \$97.860		

FY2023 Performance and Outcomes	
Total Participants Served:	10
Total Participants Completed:	<5
Total Participants Still Active:	0
Total Participants Obtaining Credentials:	0
Total Participants Entering Employment:	0
Average Placement Wage:	Not reported
Average Cost Per Participant Served:	\$9,786
Total Unique Employers Benefited:	Not reported

FY2023 Participant Demographics





Notes: Training data do not extend to average placement wage or unique employers benefitted.



RHODE ISLAND COLLEGE Navigant Credit Union New Employee Training

Program Objective(s): Training includes introductory accounting and bookkeeping contextualized for banking industry; work readiness skills.

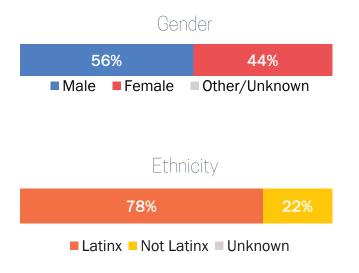
Target Population(s) Served: ⊠ Unemployed/Underemployed Adults □ Youth Aged 14-24 □ Individuals with Barriers to Employment □ Incumbent Workers □ Employers □ Other

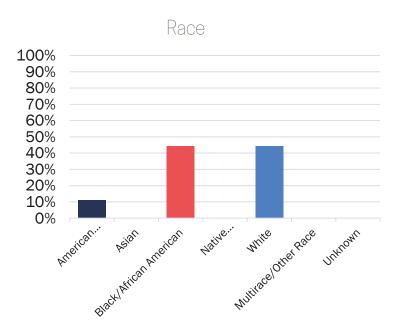
FY2023 Expenditures	
Federal	State
Administrative	Administrative
\$0	\$1,387
Federal	State
Program	Program
\$0	\$8,030
	_

Total: \$9,417

FY2023 Performance and Outcomes	
Total Participants Served:	9
Total Participants Completed:	8
Total Participants Still Active:	0
Total Participants Obtaining Credentials:	9
Total Participants Entering Employment:	< 5
Average Placement Wage:	\$20/hr
Average Cost Per Participant Served:	\$1,046
Total Unique Employers Benefited:	Not reported

FY2023 Participant Demographics





Notes: Many of our students are working while attending classes. The number below is students that retained employment-7



RHODE ISLAND COLLEGE Oral Health

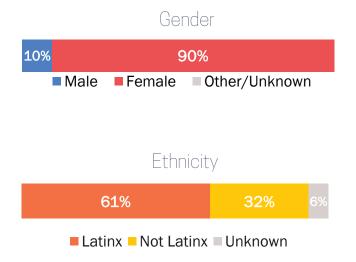
Program Objective(s): The five-hour training in oral health is situated in the role of oral health as FUNDAMENTAL to overall good health, despite being under-noticed. In this course, Community Health Workers will learn the basics around oral health so that they can impart information to clients and help their own organizations advocate. Dr. Sam Zwetchkenbaum, Chief of the Oral Health Program at the RI Department of Health will instruct.

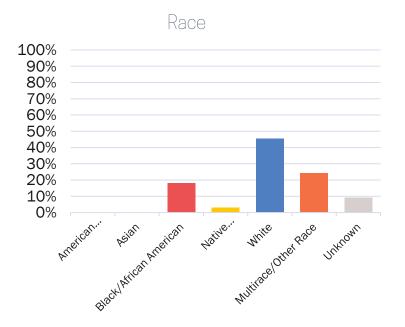
Target Population(s) Served: \boxtimes Unemployed/Underemployed Adults \square Youth Aged 14-24 \boxtimes Individuals with Barriers to Employment \boxtimes Incumbent Workers \square Employers \boxtimes Other

FY2023 Expenditures		
Federal	State	
Administrative Administrative		
Not reported	Not reported	
Federal	State	
Program	ogram Program	
Not reported	Not reported	
Total: Not reported		

FY2023 Performance and Outcomes	
Total Participants Served:	24
Total Participants Completed:	19
Total Participants Still Active:	0
Total Participants Obtaining Credentials:	0
Total Participants Entering Employment:	0
Average Placement Wage:	Not reported
Average Cost Per Participant Served:	Not reported
Total Unique Employers Benefited:	Not reported

FY2023 Participant Demographics







RHODE ISLAND COLLEGE RIC Hub ESL Intensive

Program Objective(s): RIC HUB ESL Intensive classes are designed to improve student grammar, speaking, listening, writing and reading abilities for academic and professional purposes. Two ESL levels were offered (2 cohorts each; Basic and Intermediate) in the 2023FY.

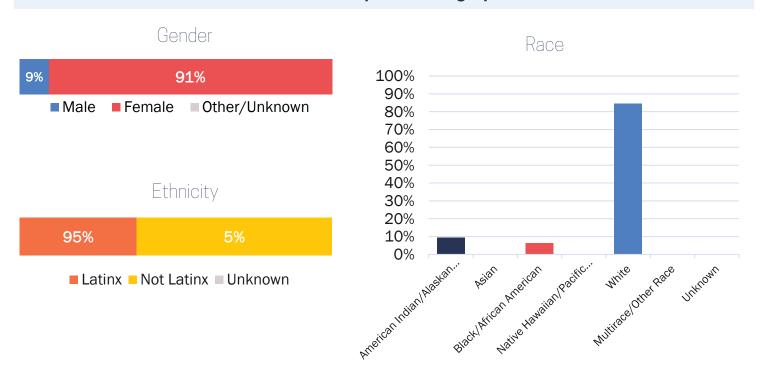
Target Population(s) Served:
☐ Unemployed/Underemployed Adults ☐ Youth Aged 14-24

•		•			,	,	' '	,	_
	ndivid	duals witl	h Barriers to Employr	nent		☐ Incumbe	nt Workers	☐ Employers	Other

FY2023 Expenditures			
Federal	State		
Administrative	Administrative		
\$0	\$4,849		
Federal	State		
Program	Program		
\$0 \$48,490			
Total: \$53,339			

FY2023 Performance and Outcomes		
Total Participants Served:	64	
Total Participants Completed:	58	
Total Participants Still Active:	0	
Total Participants Obtaining Credentials:	58	
Total Participants Entering Employment:	8	
Average Placement Wage:	\$16/hr	
Average Cost Per Participant Served:	\$833	
Total Unique Employers Benefited:	Not reported	

FY2023 Participant Demographics



Notes: Many of our students are working while attending classes. The number below is students that retained employment-40



COMMERCE CORPORATIONWavemaker Fellowship Program (FY22)

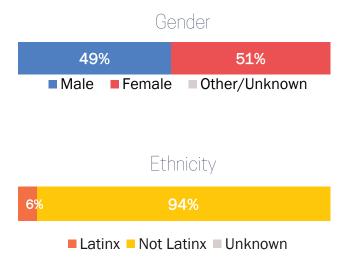
Program Objective(s): Incentive to recruit/retain STEM and Design talent at companies in RI; offers refundable tax credit to help manage student loan debt

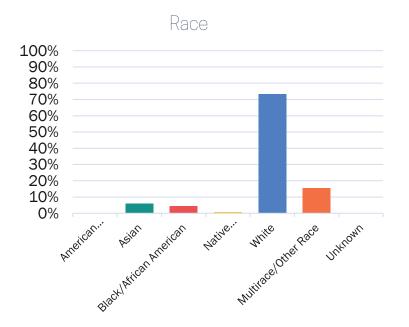
Target Population(s) Served: □ Unemployed/Underemployed Adults □ Youth Aged 14-24 □ Individuals with Barriers to Employment □ Incumbent Workers □ Employers □ Other

FY2023 Expenditures			
Federal	State		
Administrative	Administrative		
\$0	\$153,171		
Federal	State		
Program	Program		
\$0 \$485,240			
Total: \$638,411			

FY2022 Performance and Outcomes		
Total Participants Served:	116	
Total Participants Completed:	114	
Total Participants Still Active:	Not reported	
Total Participants Obtaining Credentials:	Not reported	
Total Participants Retaining Employment:	114	
Average Placement Wage:	Not reported	
Average Cost Per Participant Served:	\$5,503	
Total Unique Employers Benefited:	Not reported	

FY2022 Participant Demographics







DEPARTMENT OF CHILDREN, YOUTH & FAMILIES Harvest Kitchen Program

Program Objective(s): Learning or upgrading basic or advanced skills.

Target Population(s) Served: ☐ Unemployed/Underemployed Adults ☐ Youth Aged 14-24

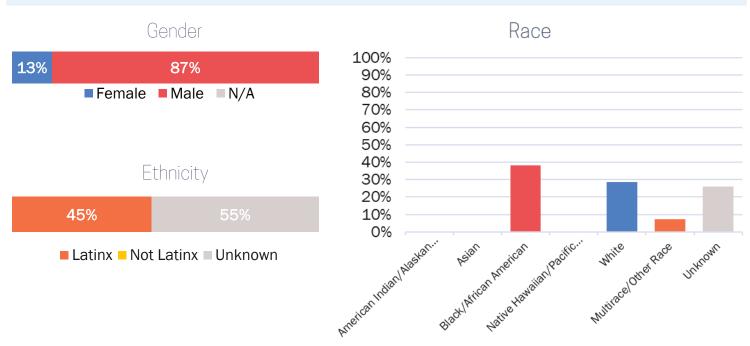
oximes Individuals with Barriers to Employment oximes Incumbent Workers oximes Employers oximes Other

FY2023 Expenditures				
Federal	State			
Administrative	Administrative			
\$0	\$5,985			
Federal	State			
Program	Program			
\$0	\$223,106			
T. I. I. 4000 004				

Total: \$229,091

FY2023 Performance and Outcomes		
Total Participants Served:	33	
Total Participants Completed:	20	
Total Participants Still Active:	< 5	
Total Participants Obtaining Credentials:	33	
Total Participants Entering Employment:	14	
Average Placement Wage:	\$15/hr	
Average Cost Per Participant Served:	\$6,942	
Total Unique Employers Benefited:	12	

FY2023 Participant Demographics



Notes: Continue employment through HK (14), Graduated High School (7), In High School/Graduated by End of Program (27)



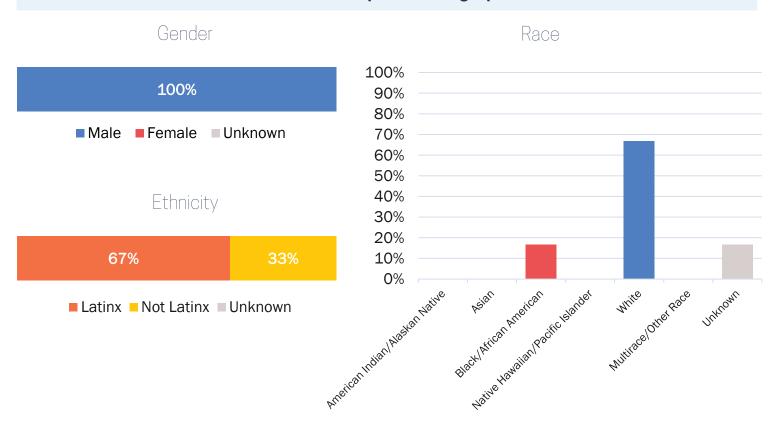
DEPARTMENT OF CHILDREN, YOUTH & FAMILIES RI Training School: Landscape Design Program

Program Objective(s): Learning or upgrading basic or advanced skills.				
Target Population(s) Served: ☐ Unemployed/Underemployed Adults ☐ Youth Aged 14-24				
\Box Individuals with Barriers to Employment \Box Incumbent Workers \Box Employers \Box Other				

FY2023 Expenditures			
Federal	State		
Administrative	Administrative		
\$0	\$0		
Federal	State		
Program	Program		
\$33,983 \$0			
Total: \$33,983			

FY2023 Performance and Outcomes		
Total Participants Served:	6	
Total Participants Completed:	6	
Total Participants Still Active:	0	
Total Participants Obtaining Credentials:	0	
Total Participants Entering Employment:	N/A	
Average Placement Wage:	N/A	
Average Cost Per Participant Served:	\$5,664	
Total Unique Employers Benefited:	N/A	

FY2023 Participant Demographics



Notes: Servesafe food handler's certification



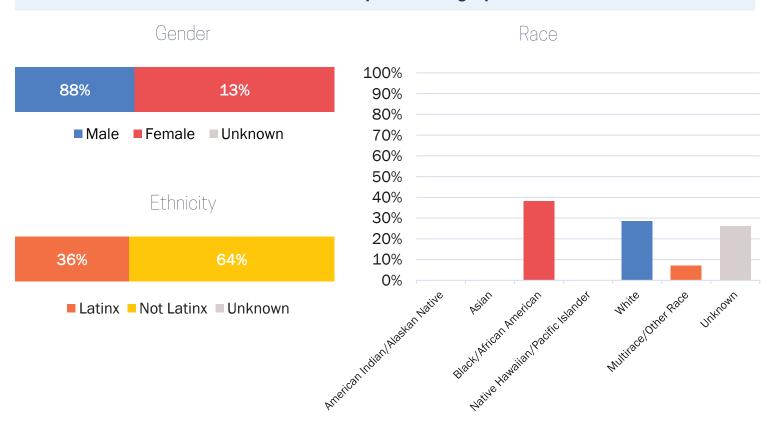
DEPARTMENT OF CHILDREN, YOUTH & FAMILIES RI Training School: Barbering Program

Program Objective(s): Learning or upgrading basic or advanced skills.				
Target Population(s) Served: □ Unemployed/Underemployed Adults □ Youth Aged 14-24				
☐ Individuals with Barriers to Employment	☐ Incumbent Workers	☐ Employers ☐ Other		

FY2023 Expenditures				
Federal	State			
Administrative	Administrative			
\$0	\$0			
Federal	State			
Program	Program			
\$17,384	\$0			
Total: \$17,384				

FY2023 Performance and Outcomes	
Total Participants Served:	42
Total Participants Completed:	11
Total Participants Still Active:	31
Total Participants Obtaining Credentials:	<5
Total Participants Entering Employment:	N/A
Average Placement Wage:	N/A
Average Cost Per Participant Served:	\$413
Total Unique Employers Benefited:	N/A

FY2023 Participant Demographics





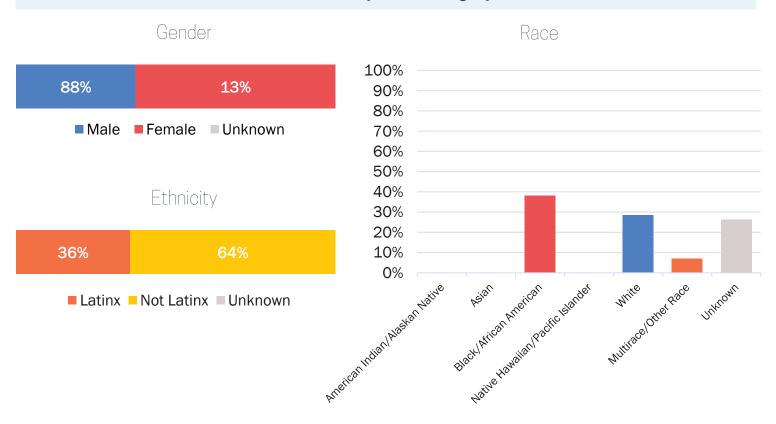
DEPARTMENT OF CHILDREN, YOUTH & FAMILIES RI Training School: Culinary Program

Program Objective(s): Learning or upgrading basic or advanced skills.			
Target Population(s) Served: ☐ Unemployed/Underemployed Adults ☐ Youth Aged 14-24			
☐ Individuals with Barriers to Employment	☐ Incumbent Workers	☐ Employers ☐ Other	

FY2023 Expenditures		
Federal	State	
Administrative	Administrative	
\$0	\$0	
Federal	State	
Program	Program	
\$44,979	\$0	
Total: \$44,979		

FY2023 Performance and Outcomes	
Total Participants Served:	42
Total Participants Completed:	5
Total Participants Still Active:	37
Total Participants Obtaining Credentials:	5
Total Participants Entering Employment:	N/A
Average Placement Wage:	N/A
Average Cost Per Participant Served:	\$1,071
Total Unique Employers Benefited:	N/A

FY2023 Participant Demographics





DEPARTMENT OF CORRECTIONS Adult Basic Education (ABE)

Program Objective(s): Classroom instruction intended to improve reading comprehension, mathematic computation and application, and written expression, objective is to acquire academic skills.

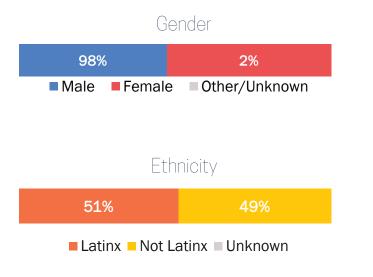
Target Population(s) Served: □ Unemployed/Underemployed Adults □ Youth Aged 14-24 □ Individuals with Barriers to Employment □ Incumbent Workers □ Employers □ Other

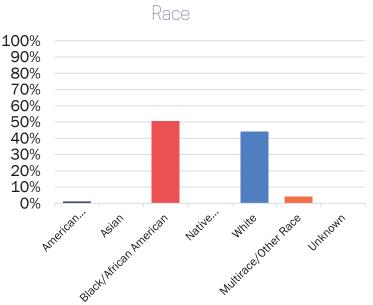
FY2023 Expenditures		
Federal	State	
Administrative	Administrative	
\$0	\$150,249	
Federal	State	
Program	Program	
\$91,170	\$1,420,165	

Total: \$1,661,584

FY2023 Performance and Outcomes	
Total Participants Served:	190
Total Participants Completed:	<5
Total Participants Still Active:	167
Total Participants Obtaining Credentials:	CT
Total Participants Entering Employment:	CT
Average Placement Wage:	N/A
Average Cost Per Participant Served:	\$8,745
Total Unique Employers Benefited:	N/A

FY2023 Participant Demographics





Notes: Adult Basic Education programs award completion certificates. *CT =Cannot Track; *NA = Not Available



DEPARTMENT OF CORRECTIONS Barbering Program

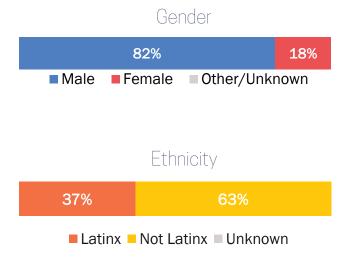
Program Objective(s): Completion consists of classroom and barbershop practicum experience, including time in barbering year 1 apprentice, and passing the RI state barbering exam

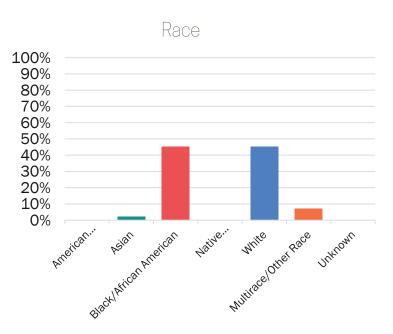
Target Population(s) Served: □ Unemployed/Underemployed Adults □ Youth Aged 14-24 □ Individuals with Barriers to Employment □ Incumbent Workers □ Employers □ Other

FY2023 Expenditures		
Federal	State	
Administrative	Administrative	
\$0	\$0	
Federal	State	
Program	Program	
\$0	\$95,048	
Total: \$95,048		

FY2023 Performance and Outcomes	
Total Participants Served:	67
Total Participants Completed:	6
Total Participants Still Active:	23
Total Participants Obtaining Credentials:	СТ
Total Participants Entering Employment:	CT
Average Placement Wage:	N/A
Average Cost Per Participant Served:	\$1,419
Total Unique Employers Benefited:	N/A

FY2023 Participant Demographics





Notes: Barbering Program completion indicates that the individual passed the RI Barbering Licensing Exam. *CT =Cannot Track; *NA = Not Available



DEPARTMENT OF CORRECTIONSCorrectional Industries Employment

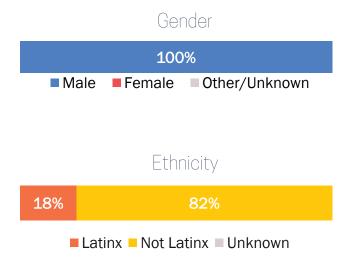
Program Objective(s): Not provided.

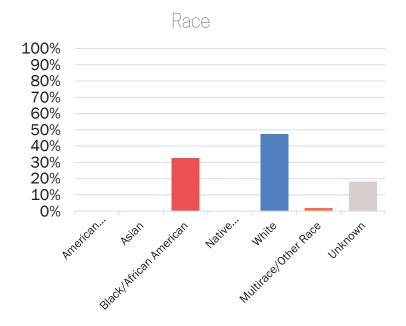
Target Population(s) Served: □ Unemployed/Underemployed Adults □ Youth Aged 14-24 □ Individuals with Barriers to Employment □ Incumbent Workers □ Employers □ Other

FY2023 Expenditures		
Federal	State	
Administrative	Administrative	
\$0	\$42,171	
Federal	State	
Program Program		
\$0	\$1,034,809	
Total: \$1,076,980		

FY2023 Performance and Outcomes	
Total Participants Served:	55
Total Participants Completed:	N/A
Total Participants Still Active:	35
Total Participants Obtaining Credentials:	СТ
Total Participants Entering Employment:	CT
Average Placement Wage:	N/A
Average Cost Per Participant Served:	\$19,581
Total Unique Employers Benefited:	N/A

FY2023 Participant Demographics





Notes: *CT =Cannot Track; *NA = Not Available



DEPARTMENT OF CORRECTIONS General Educational Development (GED)

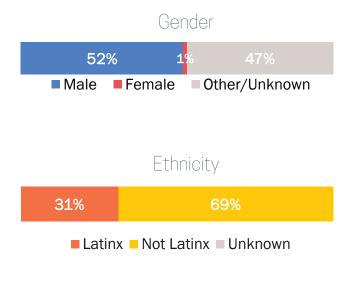
Program Objective(s): For students that have demonstrated competencies in fundamental academics (literacy, mathematics, and written expression) to begin preparation to take the GED examination.

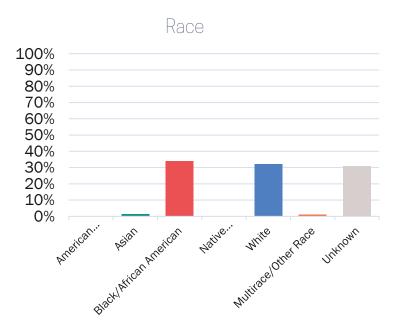
Target Population(s) Served: □ Unemployed/Underemployed Adults □ Youth Aged 14-24 □ Individuals with Barriers to Employment □ Incumbent Workers □ Employers □ Other

FY2023 Expenditures		
Federal	State	
Administrative	Administrative	
\$0	\$277,388	
Federal	State	
Program	Program	
\$0	\$111,380	
Total: \$388,768		

FY2023 Performance and Outcomes	
Total Participants Served:	356
Total Participants Completed:	19
Total Participants Still Active:	273
Total Participants Obtaining Credentials:	CT
Total Participants Entering Employment:	CT
Average Placement Wage:	N/A
Average Cost Per Participant Served:	\$1,092
Total Unique Employers Benefited:	N/A

FY2023 Participant Demographics





Notes: *CT =Cannot Track; *NA = Not Available



DEPARTMENT OF CORRECTIONS Vocational Education Programs

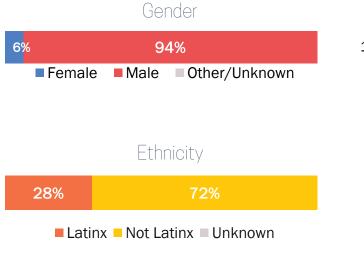
Program Objective(s): Not provided.

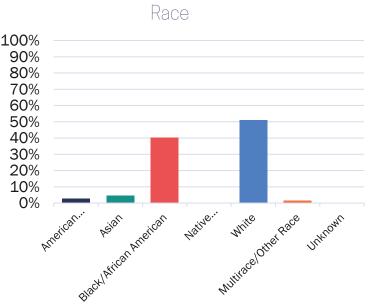
Target Population(s) Served: □ Unemployed/Underemployed Adults □ Youth Aged 14-24 □ Individuals with Barriers to Employment □ Incumbent Workers □ Employers □ Other

FY2023 Expenditures			
Federal	State		
Administrative	Administrative		
\$0	\$286,263		
Federal	State		
Program Program			
\$40,800 \$272,734			
Total: \$599,797			

FY2023 Performance and Outcomes		
Total Participants Served:	362	
Total Participants Completed:	174	
Total Participants Still Active:	28	
Total Participants Obtaining Credentials:	CT	
Total Participants Entering Employment:	CT	
Average Placement Wage:	N/A	
Average Cost Per Participant Served:	\$1,657	
Total Unique Employers Benefited:	N/A	

FY2023 Participant Demographics





Notes: Voc-Ed Programs include a range of programs, including Advanced Solid Modeling (CCRI), Building Construction (CCRI), Culinary, ServSafe, HVAC (CCRI), and Ministry Training. *CT =Cannot Track; *NA = Not Available



DEPARTMENT OF EDUCATION (RIDE) Adult Education

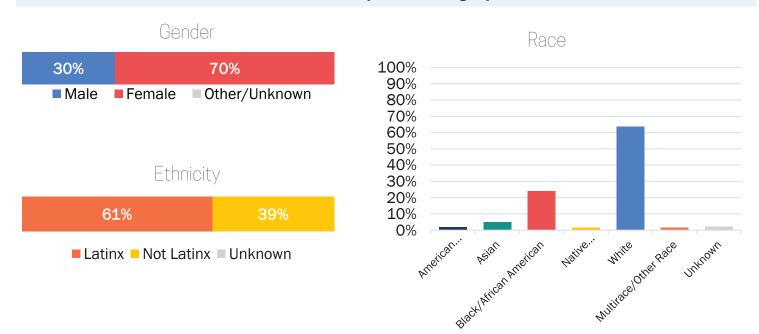
Program Objective(s): Title II serves adults from low to secondary level literacy and math skills and English language learners. General Revenue serves adults from low to secondary level literacy and math skills and English language learners. JDF serves adults from low to secondary level literacy and math skills and English language learners.

Target Population(s) Served: ⊠ Unemployed/Underemployed Adults □ Youth Aged 14-24 ⊠ Individuals with Barriers to Employment □ Incumbent Workers □ Employers □ Other

FY2023 Expenditures		
Federal	State	
Administrative	Administrative	
\$21,993	\$1,449	
Federal	State	
Program Program		
\$2,226,169 \$5,938,551		
Total: \$8,188,162		

FY2023 Performance and Outcomes		
Total Participants Served: 5,420		
Total Participants Completed: 2,503		
Total Participants Still Active:	606	
Total Participants Obtaining Credentials:	754	
Total Participants Entering Employment: 769		
Average Placement Wage:	\$25,996	
Average Cost Per Participant Served:	\$1,511	
Total Unique Employers Benefited:	488	

FY2023 Participant Demographics



Notes: Median earnings are collected second quarter after program exit.



DEPARTMENT OF EDUCATION (RIDE) Career & Technical Education

Program Objective(s): Multiple Program Go	pals	
Target Population(s) Served: Unemplo	yed/Underemployed Adul	ts 🛛 Youth Aged 14-24
☐ Individuals with Barriers to Employment	☐ Incumbent Workers	☐ Employers ☐ Other

FY2023 Expenditures		
Federal	State	
Administrative	Administrative	
\$0	\$ 0	
Federal	State	
Program Program		
\$4,147,002 \$4,500,000		
Total: \$8,647,002		

FY2023 Performance and Outcomes		
Total Participants Served:	11,849	
Total Participants Completed:	Not reported	
Total Participants Still Active:	Not reported	
Total Participants Obtaining Credentials:	Not reported	
Total Participants Entering Employment: Not reported		
Average Placement Wage: N/A		
Average Cost Per Participant Served:	\$730	
Total Unique Employers Benefited:	Not reported	

Notes: See next page for district breakdown.



DEPARTMENT OF EDUCATION (RIDE) Career & Technical Education by School District

FY2023 Performance and Outcomes					
School District	Total Served	Federal Expenditures	State Expenditures	Total FY23 Expenditures*	Cost Per Student
Barrington	114	\$32,365	\$48,647	\$81,012	\$711
Bristol Warren	76	\$77,851	\$15,780	\$93,631	\$1,232
Burrillville	406	\$60,794	\$125,133	\$185,927	\$458
Central Falls	48	\$150,893	\$5,303	\$156,196	\$3,254
Chariho	765	\$51,610	\$361,714	\$413,324	\$540
Coventry	597	\$100,157	\$292,428	\$392,585	\$658
Cranston	1,065	\$252,977	\$409,774	\$662,751	\$622
Cumberland	246	\$58,170	\$59,088	\$117,258	\$477
Davies	684	\$36,302	\$384,053	\$420,355	\$615
East Providence	547	\$174,073	\$313,786	\$487,859	\$892
Exeter West Greenwich	34	\$24,493	\$8,131	\$32,624	\$960
Foster-Glocester	545	\$38,927	\$184,778	\$223,705	\$410
Johnston	15	\$99,720	\$1,860	\$101,580	\$6,772
Lincoln	52	\$60,357	\$16,135	\$76,492	\$1,471
Met	808	\$38,488	\$0	\$38,488	\$48
Middletown	132	\$51,610	\$53,145	\$104,755	\$794
Narragansett	237	\$29,522	\$39,879	\$69,401	\$293
NELS	138	\$30,000	\$81,815	\$111,815	\$810
Newport	334	\$114,153	\$239,515	\$353,668	\$1,059
North Kingstown	505	\$81,569	\$137,265	\$218,834	\$433
North Providence	232	\$88,786	\$82,285	\$171,071	\$737
North Smithfield	126	\$26,680	\$39,235	\$65,915	\$523
Pawtucket	752	\$369,577	\$160,476	\$530,053	\$705
Portsmouth	99	\$46,361	\$26,661	\$73,022	\$738
Providence	822	\$1,277,990	\$406,949	\$1,684,939	\$2,050
RINI	276	\$20,566	\$77,742	\$98,308	\$356
Scituate	342	\$21,431	\$77,428	\$98,859	\$289
Smithfield	178	\$27,992	\$34,491	\$62,483	\$351
TAPA	122	\$10,934	\$0	\$10,934	\$90
South Kingstown	220	\$59,045	\$82,905	\$141,950	\$645
Tiverton	65	\$37,614	\$35,380	\$72,994	\$1,123
Warwick	264	\$217,372	\$235,902	\$453,274	\$1,717
West Warwick	247	\$131,210	\$67,736	\$198,946	\$805
Westerly	263	\$79,601	\$115,657	\$195,258	\$742
Woonsocket	493	\$167,812	\$278,924	\$446,736	\$906

Woonsocket | 493 | \$167,812 | \$278,924 | \$446,736 *All expenditures listed are Program Expenditures; Administrative Expenditures not reported.



DEPARTMENT OF HUMAN SERVICESRhode Island Works - Combined Contracts

Program Objective(s): All wrap-around and adult job placement services for RIW clients statewide.

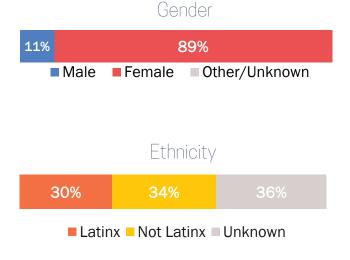
Target Population(s) Served: □ Unemployed/Underemployed Adults □ Youth Aged 14-24 □ Individuals with Barriers to Employment □ Incumbent Workers □ Employers □ Other

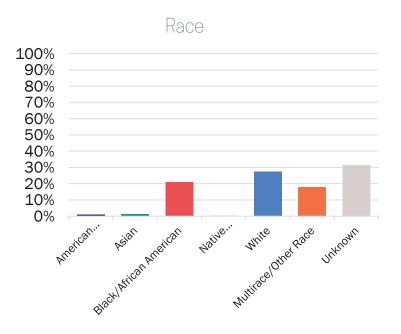
FY2023 Expenditures			
Federal State			
Administrative	Administrative		
\$652,762	\$0		
Federal State			
Program Program			
\$6,213,419 \$ 0			
T:1:1 #0.000.404			

Total:	\$6,866,181	
i o cai.	40,000,101	

FY2023 Performance and Outcomes		
Total Participants Served:	3,176	
Total Participants Completed:	1,030	
Total Participants Still Active:	1,247	
Total Participants Obtaining Credentials:	108	
Total Participants Entering Employment: 500		
Average Placement Wage:	\$17/hr	
Average Cost Per Participant Served:	\$2,162	
Total Unique Employers Benefited:	403	

FY2023 Participant Demographics





Notes: Since RIW clientele can have multiple referrals/employment plans throughout the FY, DHS has taken the most recent referral outcome (completed/dropped out, still active) as the basis for this dataset



DEPARTMENT OF HUMAN SERVICESRhode Island Works - Project Opportunity

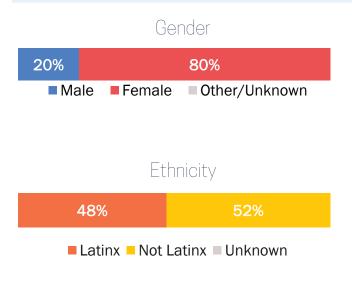
Program Objective(s): Project Opportunity serves adults from low to secondary level literacy and math skills and English language learners. Its goal is to improve basic foundational skills, workforce preparation, and occupational skills to prepare adults for careers or college, and to be productive citizens and family members.

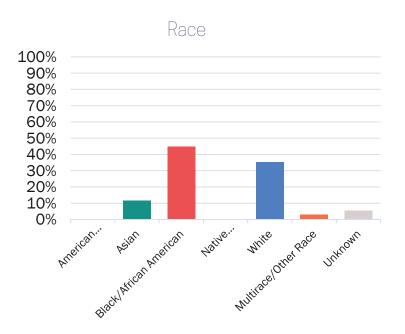
Target Population(s) Served: \Box Unemployed/Underemployed Adults \Box Youth Aged 14-24 \boxtimes Individuals with Barriers to Employment \Box Incumbent Workers \Box Employers \Box Other

FY2023 Expenditures		
Federal	State	
Administrative	Administrative	
\$0	\$0	
Federal	State	
Program Program		
\$1,246,804 \$ 0		
Total: \$1,246,804		

FY2023 Performance and Outcomes	
Total Participants Served:	275
Total Participants Completed:	104
Total Participants Still Active:	41
Total Participants Obtaining Credentials:	Not reported
Total Participants Entering Employment:	57
Average Placement Wage:	Not reported
Average Cost Per Participant Served:	\$4,534
Total Unique Employers Benefited:	Not reported

FY2023 Participant Demographics





Notes: Wages and unique employers not tracked.



DEPARTMENT OF HUMAN SERVICESRhode Island Works - Support Services

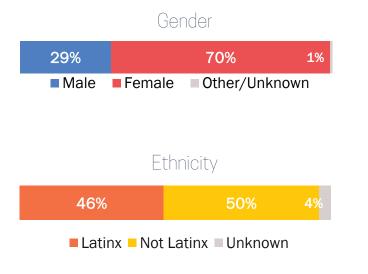
Program Objective(s): Wrap-around life-skill and problem solving case management, behavior health and family stabilization services.

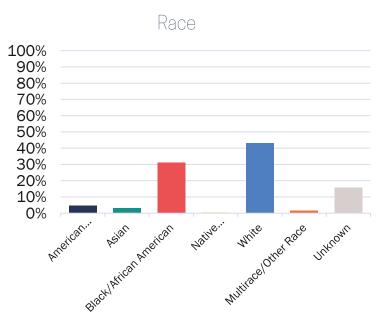
Target Population(s) Served: ☐ Unemployed/Underemployed Adults ☐ Youth Aged 14-24 ☐ Individuals with Barriers to Employment ☐ Incumbent Workers ☐ Employers ☐ Other

FY2023 Expenditures		
Federal State		
Administrative Administrative		
\$0	\$ 0	
Federal	State	
Program Program		
\$831,063 \$ 0		
Total: \$831,063		

FY2023 Performance and Outcomes	
Total Participants Served:	2,474
Total Participants Completed: 1,239	
Total Participants Still Active: 998	
Total Participants Obtaining Credentials:	<5
Total Participants Entering Employment: 36	
Average Placement Wage: Not reported	
Average Cost Per Participant Served:	\$336
Total Unique Employers Benefited: Not reported	

FY2023 Participant Demographics





Notes: Support Services consists of 3 programs Only 1 program collects # of Credentials and # of Employments. Wage not tracked.



DEPARTMENT OF HUMAN SERVICES

Rhode Island Works - Teen & Family Development

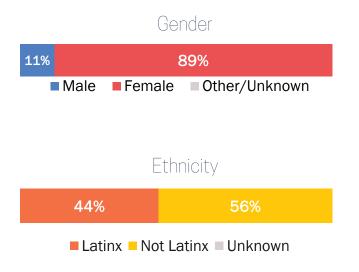
Program Objective(s): Services for parenting or pregnant teens to continue education and stabilize the family

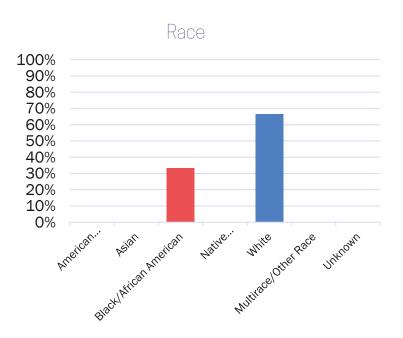
Target Population(s) Served: ☐ Unemployed/Underemployed Adults ☐ Youth Aged 14-24 ☐ Individuals with Barriers to Employment ☐ Incumbent Workers ☐ Employers ☐ Other

FY2023 Expenditures		
Federal	State	
Administrative	Administrative	
\$116,364	\$ 0	
Federal	State	
Program	Program	
\$1,082,264	\$0	
	_	

Total: \$1,198,628

FY2023 Performance and Outcomes	
Total Participants Served:	9
Total Participants Completed:	< 5
Total Participants Still Active:	< 5
Total Participants Obtaining Credentials:	^
Total Participants Entering Employment:	<5
Average Placement Wage:	\$16/hr
Average Cost Per Participant Served:	\$133,181
Total Unique Employers Benefited:	<5







DEPARTMENT OF HUMAN SERVICES SNAP - Employment & Training

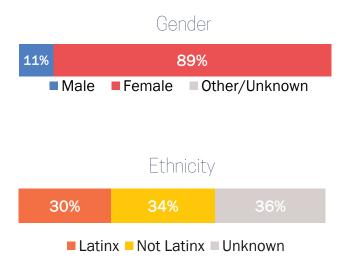
Program Objective(s): Provide supports and training to customers for identified goals

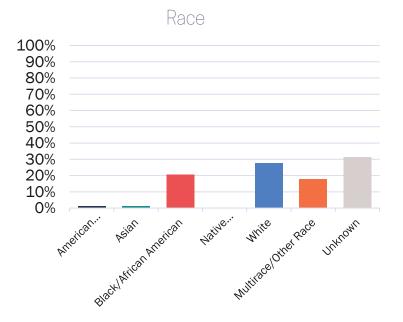
Target Population(s) Served: ☐ Unemployed/Underemployed Adults ☐ Youth Aged 14-24

oximes Individuals with Barriers to Employment oximes Incumbent Workers oximes Employers oximes Other

FY2023 Expenditures		
Federal State		
Administrative	Administrative	
\$481,523 \$0		
Federal State		
Program Program		
\$1,516,574 \$ 0		
Total: \$1,998,097		

FY2023 Performance and Outcomes	
Total Participants Served:	2,003
Total Participants Completed:	1,257
Total Participants Still Active: 295	
Total Participants Obtaining Credentials:	306
Total Participants Entering Employment: 233	
Average Placement Wage: \$16/hr	
Average Cost Per Participant Served: \$998	
Total Unique Employers Benefited:	Not reported







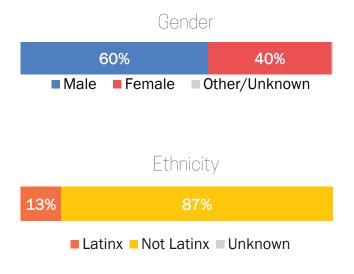
DEPARTMENT OF HUMAN SERVICES (ORS) Supported Employment

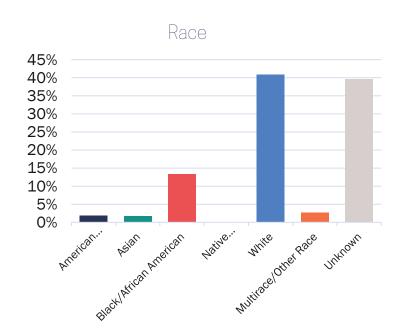
Program Objective(s): Supported Employment assists adults and youth with the most significant disabilities who are eligible for program to obtain, maintain, and advance in employment in integrated business settings.

Target Population(s) Served: □ Unemployed/Underemployed Adults □ Youth Aged 14-24 □ Individuals with Barriers to Employment □ Incumbent Workers □ Employers □ Other

FY2023 Expenditures		
Federal	State	
Administrative	Administrative	
\$433,751	\$52,668	
Federal	State	
Program Program		
\$0 \$ 0		
Total: \$486,419		

FY2023 Performance and Outcomes	
Total Participants Served:	721
Total Participants Completed:	249
Total Participants Still Active:	0
Total Participants Obtaining Credentials:	29
Total Participants Entering Employment:	249
Average Placement Wage:	\$11,242
Average Cost Per Participant Served:	\$675
Total Unique Employers Benefited:	4







DEPARTMENT OF HUMAN SERVICES (ORS) Vocational Rehabilitation

Program Objective(s): Vocational Rehabilitation Program assists adults and youth with disabilities who are eligible for program to obtain, maintain, and advance in employment in integrated business settings.

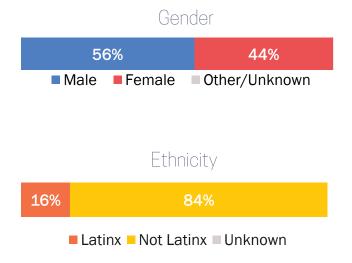
Target Population(s) Served: \Box Unemployed/Underemployed Adults \boxtimes Youth Aged 14-24

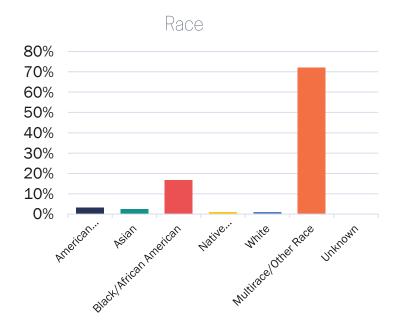
oximes Individuals with Barriers to Employment oximes Incumbent Workers oximes Employers oximes Other

FY2023 Expenditures		
Federal State		
Administrative	Administrative	
\$10,072,469	\$3,621,064	
Federal	State	
Program	Program	
\$0	\$0	

Total: \$13,693,533

FY2023 Performance and Outcomes	
Total Participants Served:	1,382
Total Participants Completed:	408
Total Participants Still Active:	0
Total Participants Obtaining Credentials:	83
Total Participants Entering Employment:	408
Average Placement Wage:	\$27,527
Average Cost Per Participant Served:	\$9,908
Total Unique Employers Benefited:	27







DEPARTMENT OF LABOR AND TRAINING (GWB) Incumbent Worker Training Grant Program

Program Objective(s): The Incumbent Worker Training Grant Program is designed to help employers remain competitive and help workers advance in their careers. It offers employers a 50% or 75% reimbursement for eligible costs on eligible training activities. The annual award cap is \$30,000 and employers must pay into the Rhode Island Job Development Fund to qualify.

Target Population(s) Served: ☐ Unemplo	yed/Underemployed Adul	ts 🛮 Youth Ag	ged 14-24
☐ Individuals with Barriers to Employment			☐ Other

FY2023 Expenditures		
Federal	State	
Administrative	Administrative	
\$0	\$19,238	
Federal	State	
Program Program		
\$0 \$505,518		
Total: \$524,756		

FY2023 Performance and Outcomes		
Total Participants Served:	2,647	
Total Participants Completed:	2,123	
Total Participants Still Active:	524	
Total Participants Obtaining Credentials:	1,371	
Total Participants Entering Employment:	N/A	
Average Placement Wage:	N/A	
Average Cost Per Participant Served:	\$198	
Total Unique Employers Benefited:	97	

Notes: Participant-level data is not collected for this program.



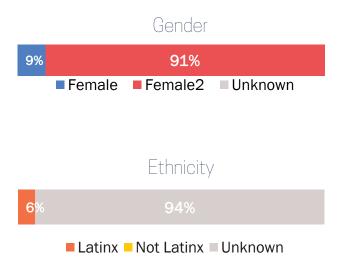
DEPARTMENT OF LABOR AND TRAINING (WDS) Jobs for Veterans State Grant (JVSG)

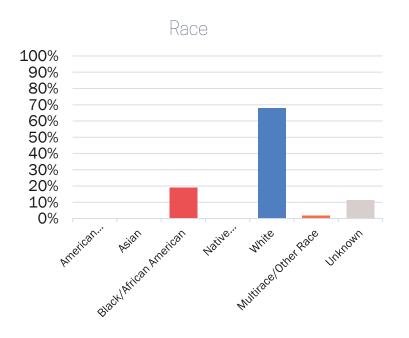
Program Objective(s): The purpose of the Jobs for Veterans State Grant (JVSG) Program is to allocate to each state the resources necessary to focus on providing intensive employment and training services to Veterans and eligible spouses with significant barriers to employment.

Target Population(s) Served: □ Unemployed/Underemployed Adults □ Youth Aged 14-24 □ Individuals with Barriers to Employment □ Incumbent Workers □ Employers □ Other

FY2023 Expenditures			
Federal	State		
Administrative	Administrative		
\$45,599	\$0		
Federal	State		
Program	Program		
\$367,383	\$0		
Total: \$412,982			

FY2023 Performance and Outcomes		
Total Participants Served:	53	
Total Participants Completed:	N/A	
Total Participants Still Active:	N/A	
Total Participants Obtaining Credentials:	N/A	
Total Participants Entering Employment:	89	
Average Placement Wage:	\$46,012	
Average Cost Per Participant Served:	\$7,792	
Total Unique Employers Benefited:	N/A	







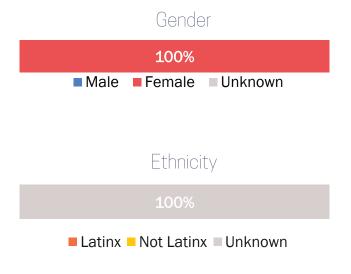
DEPARTMENT OF LABOR AND TRAINING (WDS) Migrant & Seasonal Farm Worker Program (MSFW)

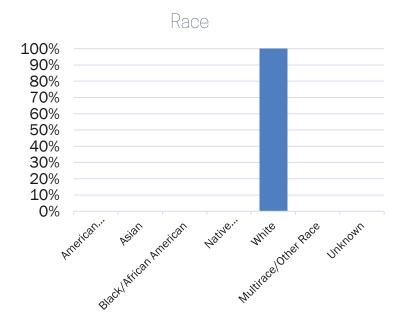
Program Objective(s): The National Farmworker Jobs Program (NFJP) provides funding to community-based organizations and public agencies to assist migrant and seasonal farmworkers (MSFWs) and their dependents attain greater economic stability. with responsibilities at the national, regional, and state levels, helps ensure that farmworkers are served equitably through workforce programs.

Target Population(s) Served: □ Unemployed/Underemployed Adults □ Youth Aged 14-24 □ Individuals with Barriers to Employment □ Incumbent Workers □ Employers □ Other

FY2023 Expenditures			
Federal	State		
Administrative	Administrative		
\$0	\$0		
Federal	State		
Program	Program		
\$89,836	\$0		
Total: \$89.836			

FY2023 Performance and Outcomes		
Total Participants Served:	<5	
Total Participants Completed:	<5	
Total Participants Still Active:	N/A	
Total Participants Obtaining Credentials:	7	
Total Participants Entering Employment:	N/A	
Average Placement Wage:	N/A	
Average Cost Per Participant Served:	\$44,918	
Total Unique Employers Benefited:	N/A	







DEPARTMENT OF LABOR AND TRAINING (GWB) Non-Traditional Apprenticeship Incentives

Program Objective(s): Non-traditional apprenticeships are those registered with the Department of Labor and Training that are outside of the construction trades. The Non-Traditional Apprenticeship Incentive Program provides employers with an incentive payment of \$1,000 per non-trade apprentice registered after the completion of the required probationary period. Employers are eligible for up to \$5,000 in monetary incentives within any 12-month period.

Target Population(s) Served: ☐ Unemplo	oyed/Underemployed Adu	Its	Aged 14-24
☐ Individuals with Barriers to Employment	☐ Incumbent Workers		☐ Other

FY2023 Expenditures			
Federal	State		
Administrative	Administrative		
\$0	\$2,860		
Federal	State		
Program Program			
\$0	\$75,161		
Total: \$78.022			

FY2023 Performance and Outcomes		
65		
N/A		
N/A		
N/A		
65		
N/A		
\$1,200		
29		

Notes: Participant-level data is not collected for this program.



DEPARTMENT OF LABOR AND TRAINING (GWB) Nursing Facility Training Grant Program

Program Objective(s): The Nursing Facility Training Grant Program was established pursuant to Rhode Island General Laws § 23-17.5-36 to help licensed nursing facilities provide enhanced healthcare training for employees and improve the quality of care for patients. Facilities must be compliant with the minimum staffing requirements of Rhode Island General Laws § 23-17.5-32 to apply. The annual award cap is \$30,000 per facility.

Target Population(s) Served: ☐ Unemplo	oyed/Underemployed Adu	lts 🛚 Youth A	ged 14-24
☐ Individuals with Barriers to Employment	☑ Incumbent Workers		☐ Other

FY2023 Expenditures			
Federal	State		
Administrative	Administrative		
\$0	\$1,499		
Federal	State		
Program Program			
\$0	\$39,399		
Total: \$40,899			

FY2023 Performance and Outcomes		
Total Participants Served:	996	
Total Participants Completed:	944	
Total Participants Still Active:	52	
Total Participants Obtaining Credentials:	942	
Total Participants Entering Employment:	N/A	
Average Placement Wage:	N/A	
Average Cost Per Participant Served:	\$41	
Total Unique Employers Benefited:	5	

Notes: Participant-level data is not collected for this program; only aggregate numbers.



DEPARTMENT OF LABOR AND TRAINING (GWB) PrepareRI: 8th Grade Career Exploration Fair

Program Objective(s): The JA Inspire 8th Grade Career Exploration Fair is a PrepareRI initiative that buses middle school students to the Rhode Island Convention Center to meet employers from various industries and learn about career opportunities and pathways. Among the exhibitors are representatives from Career and Technical Education programs that students can apply to into as they prepare to enter high school.

Target Population(s) Served: ☐ Unemplo	oyed/Underemployed Adu	Its 🛛 Youth A	ged 14-24
☐ Individuals with Barriers to Employment	☐ Incumbent Workers	☐ Employers	Other

FY2023 Expenditures		
Federal	State	
Administrative	Administrative	
\$0	\$8,801	
Federal	State	
Program Program		
\$0	\$231,265	
Total: \$240,066		

FY2023 Performance and Outcomes		
Total Participants Served:	4,500	
Total Participants Completed:	4,500	
Total Participants Still Active:	0	
Total Participants Obtaining Credentials:	N/A	
Total Participants Entering Employment:	N/A	
Average Placement Wage:	N/A	
Average Cost Per Participant Served:	\$53	
Total Unique Employers Benefited:	N/A	

Notes: In 2022, 75 exhibitors participated in the event.



DEPARTMENT OF LABOR AND TRAINING (GWB)

PrepareRI: High School Summer Internship Program

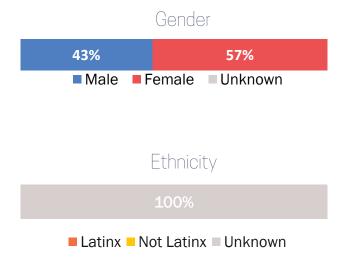
Program Objective(s): The PrepareRI High School Summer Internship Program provides paid summer internships to 250+ rising high school seniors annually in partnership with Skills for Rhode Island's Future. Employers may participate in the program at no cost.

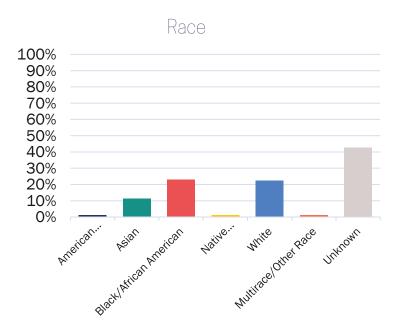
Target Population(s) Served: ☐ Unemployed/Underemployed Adults ☐ Youth Aged 14-24 ☐ Individuals with Barriers to Employment ☐ Incumbent Workers ☐ Employers ☐ Other

FY2023 Expenditures		
Federal	State	
Administrative	Administrative	
\$0	\$58,093	
Federal	State	
Program	Program	
\$0	\$1,526,501	

Total: \$1,584,594

FY2023 Performance and Outcomes		
Total Participants Served:	230	
Total Participants Completed:	207	
Total Participants Still Active:	0	
Total Participants Obtaining Credentials:	N/A	
Total Participants Entering Employment:	N/A	
Average Placement Wage:	N/A	
Average Cost Per Participant Served:	\$6,890	
Total Unique Employers Benefited:	82	







DEPARTMENT OF LABOR AND TRAINING (WDS) Rapid Response Program (RR)

Program Objective(s): Rapid Response provides an array of services to workers who lose their employment through no fault of their own, generally due to layoff and/or plant/business closings. The program also assists growing companies in accessing the resources they need to continue to be successful, including helping meet existing and future talent needs.

Target Population(s) Served: ☐ Unemplo	yed/Underemployed Adu	lts 🗌 Youth A	ged 14-24
$\hfill\square$ Individuals with Barriers to Employment	☐ Incumbent Workers	☐ Employers	\square Other

FY2023 Expenditures			
Federal	State		
Administrative	Administrative		
\$0	\$0		
Federal	State		
Program	Program		
\$1,068,230	\$0		
Total: \$1,069,220			

FY2023 Performance and Outcomes		
Total Participants Served:	731	
Total Participants Completed:	N/A	
Total Participants Still Active:	N/A	
Total Participants Obtaining Credentials:	N/A	
Total Participants Entering Employment:	N/A	
Average Placement Wage:	N/A	
Average Cost Per Participant Served:	\$1,461	
Total Unique Employers Benefited:	Not reported	

Notes: Due to WIOA requirements for participants vs reportable individuals, individual participant information is no longer collected for this program.



DEPARTMENT OF LABOR AND TRAINING (GWB) Real Jobs Rhode Island

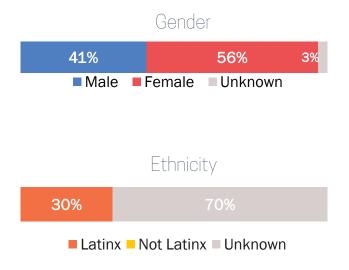
Program Objective(s): Real Jobs RI is a demand-driven workforce development initiative. Working with a network of employers, training providers, and community organizations, Real Jobs RI partnerships build workforce solutions that address industries' unique workforce challenges. Real Jobs RI currently has sixty (60) sector partnerships offering a wide variety of training and placement opportunities.

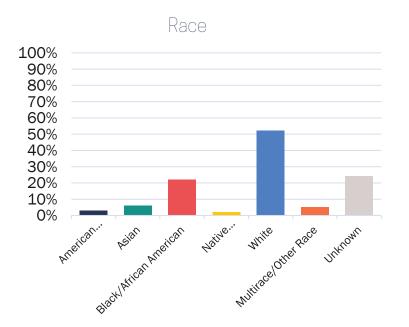
Target Population(s) Served: ⊠ Unemployed/Underemployed Adults □ Youth Aged 14-24 ⊠ Individuals with Barriers to Employment ⊠ Incumbent Workers ⊠ Employers □ Other

FY2023 Expenditures			
Federal	State		
Administrative	Administrative		
\$109,780	\$730,745		
Federal	State		
Program	Program		
\$13,515,465	\$19,201,651		

Total: \$33,557,643

FY2023 Performance and Outcomes		
Total Participants Served:	7,778	
Total Participants Completed:	5,415	
Total Participants Still Active:	1,897	
Total Participants Obtaining Credentials:	1,872	
Total Participants Entering Employment:	2,082	
Average Placement Wage:	\$41,185/year	
Average Cost Per Participant Served:	\$4,314	
Total Unique Employers Benefited:	1,146	







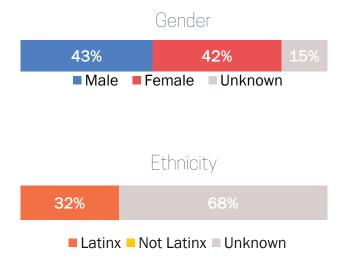
DEPARTMENT OF LABOR AND TRAINING (GWB) Real Skills for Youth

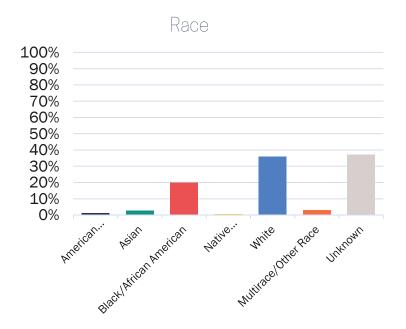
Program Objective(s): Real Skills for Youth is centered around the goal of preparing youth for success in college and career through meaningful career exposure and work-based learning. The program funds regional partnerships consisting of schools, youth-serving organizations, employers, and others to develop and implement high-quality work-based learning and work-readiness programming in support of Rhode Island's larger PrepareRI effort.

Target Population(s) Served: ☐ Unemplo	oyed/Underemployed Adu	lts 🛛 Youth A	ged 14-24
☐ Individuals with Barriers to Employment	☐ Incumbent Workers	☐ Employers	☐ Other

FY2023 Expenditures		
Federal	State	
Administrative	Administrative	
\$0	<mark>60 </mark>	
Federal	State	
Program	Program	
\$0	\$2,417,136	
Total: \$2 509 123		

FY2023 Performance and Outcomes		
Total Participants Served:	3,063	
Total Participants Completed:	2,959	
Total Participants Still Active:	0	
Total Participants Obtaining Credentials:	N/A	
Total Participants Entering Employment:	N/A	
Average Placement Wage:	N/A	
Average Cost Per Participant Served:	\$819	
Total Unique Employers Benefited:	N/A	







DEPARTMENT OF LABOR AND TRAINING (WDS)

Reemployment Services & Eligibility Assessment Program

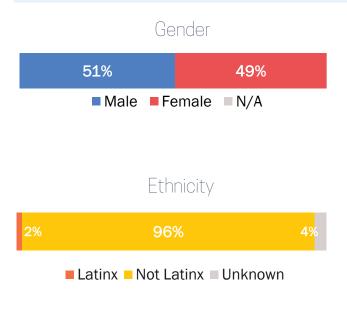
Program Objective(s): This program is funded by an Unemployment Insurance Division grant and provides individualized reemployment services to UI recipients who, based on prior occupation and work history have been identified as likely to benefit from individualized reemployment services. Participation is mandatory for selected UI claimants as a condition to continue collecting benefits.

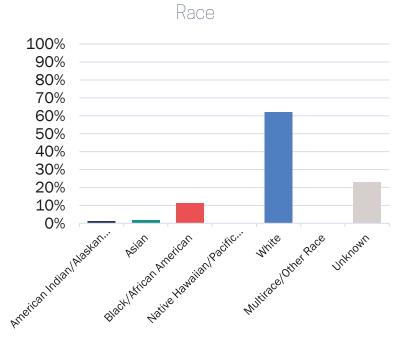
Target Population(s) Served:

☐ Unemployed/Underemployed Adults ☐ Youth Aged 14-24 ☐ Individuals with Barriers to Employment ☐ Incumbent Workers ☐ Employers ☐ Other

FY2023 Expenditures		
Federal	State	
Administrative	Administrative	
\$201,804	\$0	
Federal	State	
Program	Program	
\$2,235,455 \$ 0		
Total: \$2,437,259		

FY2U23 Performance and Outcomes	
Total Participants Served:	7,266
Total Participants Completed:	3,726
Total Participants Still Active:	N/A
Total Participants Obtaining Credentials:	<5
Total Participants Entering Employment:	N/A
Average Placement Wage:	N/A
Average Cost Per Participant Served:	\$335
Total Unique Employers Benefited:	N/A







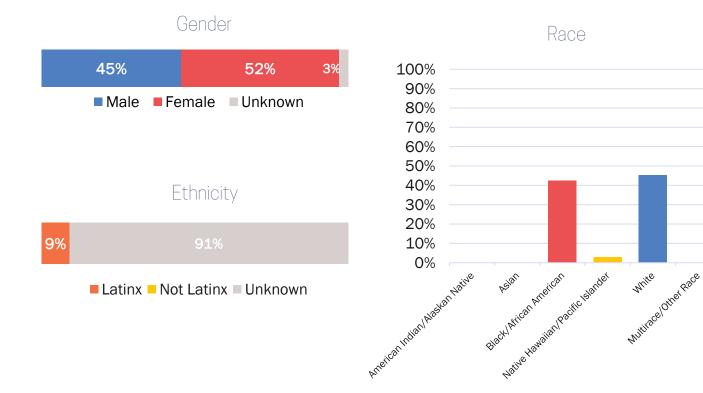
DEPARTMENT OF LABOR AND TRAINING (WDS) Senior Community Service Employment Program

Program Objective(s): SCSEP is a community service and work-based job training program for older Americans. Authorized by the Older Americans Act, the program provides training for low-income, unemployed seniors.

Target Population(s) Served: ⊠ Unemployed/Underemployed Adults □ Youth Aged 14-24 ⊠ Individuals with Barriers to Employment □ Incumbent Workers □ Employers □ Other

FY2023 Expenditures		
Federal	State	
Administrative	Administrative	
\$45,576	\$0	
Federal	State	
Program Program		
\$292,025 \$0		
Total: \$337,601		

FY2023 Performance and Outcomes	
Total Participants Served:	33
Total Participants Completed:	< 5
Total Participants Still Active:	25
Total Participants Obtaining Credentials:	Not reported
Total Participants Entering Employment:	< 5
Average Placement Wage:	\$15/hr
Average Cost Per Participant Served:	\$10,230
Total Unique Employers Benefited:	Not reported





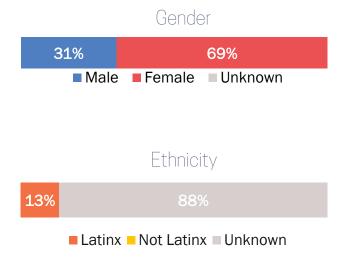
DEPARTMENT OF LABOR AND TRAINING (WDS) Trade Adjustment Assistance Program

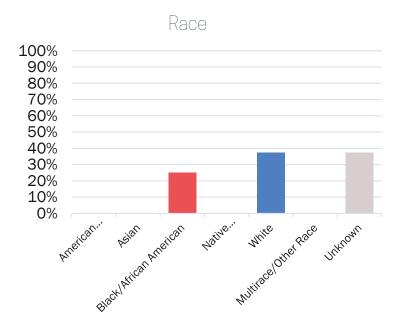
Program Objective(s): TAA is a program that assists U.S. workers who have lost or may lose their jobs due to foreign trade. The program seeks to provide adversely affected workers with opportunities to obtain the skills, credentials, resources, and support necessary to become reemployed.

Target Population(s) Served: 🛛 Unemplo	oyed/Underemployed Adu	Its Youth A	ged 14-24
☐ Individuals with Barriers to Employment	☐ Incumbent Workers	☐ Employers	☐ Other

FY2023 Expenditures		
Federal	State	
Administrative	Administrative	
\$52,264	\$0	
Federal	State	
Program	Program	
\$589,038	\$0	
Total: \$6/1 302		

FY2023 Performance and Outcomes	
Total Participants Served:	16
Total Participants Completed:	5
Total Participants Still Active:	N/A
Total Participants Obtaining Credentials:	6
Total Participants Entering Employment:	<5
Average Placement Wage:	\$13,889
Average Cost Per Participant Served:	\$40,081
Total Unique Employers Benefited:	Not reported







DEPARTMENT OF LABOR AND TRAINING (GWB) WIOA Title I - Adult Program (GRI Local Area)

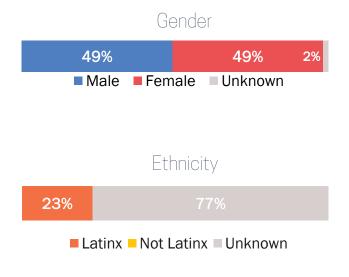
Program Objective(s): The WIOA Title I Adult Program provides employment and training services to individuals aged 18 or older who are legally authorized to work in the United States and registered with the Selective Service (if applicable). The program also provides various services to local employers. The performance and spending below are for services provided in the Greater Rhode Island local area (all Rhode Island cities and towns except Providence and Cranston).

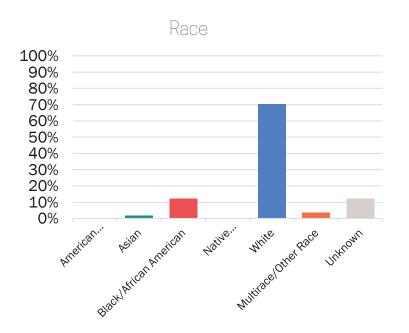
Target Population(s) Served: ⊠ Unemployed/Underemployed Adults □ Youth Aged 14-24 ⊠ Individuals with Barriers to Employment □ Incumbent Workers ⊠ Employers □ Other

FY2023 Expenditures		
Federal	State	
Administrative	Administrative	
\$157,971	\$0	
Federal	State	
Program	Program	
\$2,139,413	\$0	

Total: \$2,297,384

FY2023 Performance and Outcomes	
Total Participants Served:	57
Total Participants Completed:	17
Total Participants Still Active:	N/A
Total Participants Obtaining Credentials:	8
Total Participants Entering Employment:	17
Average Placement Wage:	\$39,600
Average Cost Per Participant Served:	\$40,305
Total Unique Employers Benefited:	14







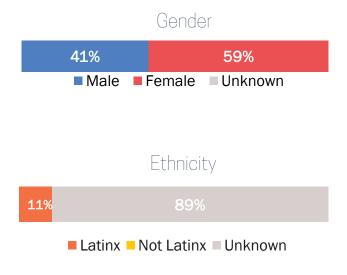
DEPARTMENT OF LABOR AND TRAINING (GWB)WIOA Title I - Dislocated Worker Program (GRI Local Area)

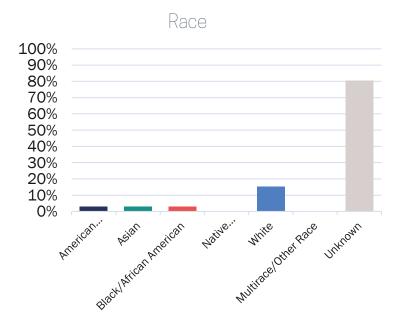
Program Objective(s): The WIOA Title I Dislocated Worker Program provides employment and training services to individuals aged 18 or older who are legally authorized to work in the United States, registered with the Selective Service (if applicable), and who have been terminated or laid off from employment.

Target Population(s) Served: ⊠ Unemployed/Underemployed Adults □ Youth Aged 14-24 □ Individuals with Barriers to Employment □ Incumbent Workers ⊠ Employers □ Other

FY2023 Expenditures		
Federal	State	
Administrative	Administrative	
\$151,923	\$0	
Federal	State	
Program Program		
\$2,554,863 \$ 0		
Total: \$2,706,786		

FY2023 Performance and Outcomes	
Total Participants Served:	104
Total Participants Completed:	33
Total Participants Still Active:	N/A
Total Participants Obtaining Credentials:	21
Total Participants Entering Employment:	62
Average Placement Wage:	\$46,868
Average Cost Per Participant Served:	\$26,026
Total Unique Employers Benefited:	14







DEPARTMENT OF LABOR AND TRAINING (GWB) WIOA Title I - Youth Program (GRI Local Area)

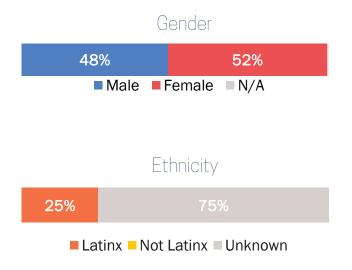
Program Objective(s): The WIOA Title I Youth Program provides education, training, and career services to individuals aged 16 to 24 who are legally authorized to work in the United States and registered with the Selective Service (if applicable).

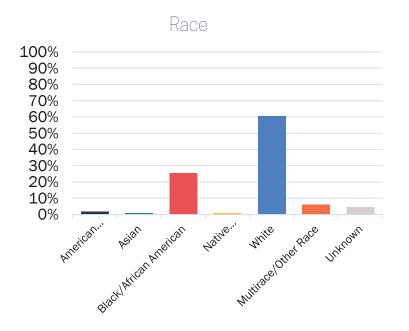
Target Population(s) Served: □ Unemployed/Underemployed Adults □ Youth Aged 14-24 □ Individuals with Barriers to Employment □ Incumbent Workers □ Employers □ Other

FY2023 Expenditures		
Federal	State	
Administrative	Administrative	
\$121,699	\$0	
Federal	State	
Program	Program	
\$1,988,394	\$0	
T-1-1- #0 440 000		

Total: \$2,110,093

FY2023 Performance and Outcomes		
Total Participants Served:	439	
Total Participants Completed:	N/A	
Total Participants Still Active:	N/A	
Total Participants Obtaining Credentials:	101	
Total Participants Entering Employment:	N/A	
Average Placement Wage:	\$17,316	
Average Cost Per Participant Served:	\$4,807	
Total Unique Employers Benefited:	Not reported	







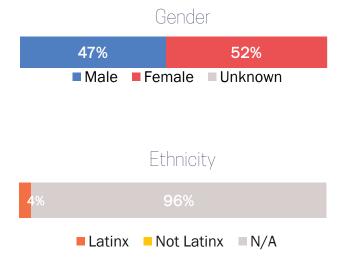
DEPARTMENT OF LABOR AND TRAINING (WDS) WIOA Title III - Wagner Peyser Program

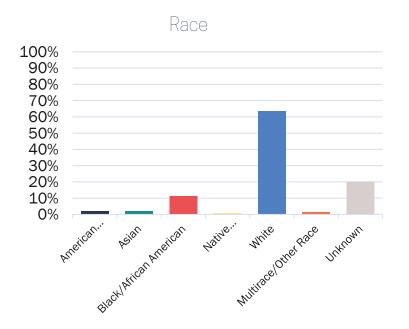
Program Objective(s): The Wagner-Peyser Act of 1933 established a nationwide system of public employment offices known as Employment Service. The Act was amended in 1998 to make the Employment Service part of the One-Stop services delivery system. The One-Stop delivery system provides universal access to an integrated array of labor exchange services so that workers, jobseekers, and businesses can find the services they need in one stop and frequently under one roof in easy-to-find locations.

Target Population(s) Served: ☐ Unemplo	yed/Underemployed Adul	lts 🗌 Youth A	ged 14-24
	☐ Incumbent Workers	☐ Employers	☐ Other

FY2023 Expenditures		
Federal	State	
Administrative	Administrative	
\$0	\$0	
Federal	State	
Program Program		
\$2,196,170 \$ 0		
Total: \$2,196,170		

FY2023 Performance and Outcomes		
Total Participants Served:	4,198	
Total Participants Completed:	N/A	
Total Participants Still Active:	N/A	
Total Participants Obtaining Credentials:	N/A	
Total Participants Entering Employment:	2237	
Average Placement Wage:	\$34,752	
Average Cost Per Participant Served:	\$523	
Total Unique Employers Benefited:	Not reported	







DEPARTMENT OF LABOR AND TRAINING (GWB) Work Immersion Program

Program Objective(s): Work Immersion is an internship support program available to Rhode Island employers. It was established pursuant to Rhode Island General Law § 42-102-11 and is designed to boost the employment prospects of new and returning workers (i.e., eligible students and unemployed or underemployed adults) through meaningful paid work experiences. It provides a 50% or 75% reimbursement for wages paid to eligible participants. The annual award cap is \$30,000.

Target Population(s) Served: ⊠ Unemployed/Underemployed Adults ⊠ Youth Aged 14-24 ⊠ Individuals with Barriers to Employment □ Incumbent Workers ⊠ Employers □ Other

FY2023 Expenditures		
Federal	State	
Administrative	Administrative	
\$0	\$33,142	
Federal	State	
Program	Program	
\$0	\$870,875	
Total: \$004.049		

Total: \$904,018

FY2023 Performance and Outcomes	
Total Participants Served:	419
Total Participants Completed:	399
Total Participants Still Active:	20
Total Participants Obtaining Credentials:	N/A
Total Participants Entering Employment:	419
Average Placement Wage:	\$20/hr
Average Cost Per Participant Served:	\$2,158
Total Unique Employers Benefited:	144





DEPARTMENT OF LABOR AND TRAINING (GWB) Workplace Accessibility Grant Program

Program Objective(s): The Workplace Accessibility Grant Program promotes employment and economic opportunity for individuals with disabilities through investment in accessible workplaces. It provides up to 100% reimbursement for eligible costs up to \$5,000 per calendar year and is open to Rhode Island employers with fewer than twenty-five (25) employees.

Target Population(s) Served: ☐ Unemplo	oyed/Underemployed Adu	lts 🛛 Youth A	ged 14-24
☑ Individuals with Barriers to Employment	☐ Incumbent Workers		☐ Other

FY2023 Expenditures		
Federal	State	
Administrative	Administrative	
\$0	\$717	
Federal	State	
Program	Program	
\$0 \$18,844		
Total: \$19,561		

FY2023 Performance and Outcomes	
Total Participants Served:	N/A
Total Participants Completed:	N/A
Total Participants Still Active:	N/A
Total Participants Obtaining Credentials:	N/A
Total Participants Entering Employment:	N/A
Average Placement Wage:	N/A
Average Cost Per Participant Served:	N/A
Total Unique Employers Benefited:	6



DEPARTMENT OF TRANSPORTATION

State Transportation Employment Program (STEP)

Program Objective(s): STEP is a RIDOT-approved structured pre-apprenticeship program offered by Building Futures to effectively prepare and train women, minorities, and disadvantaged individuals for entry into trade occupations and apprentice programs frequently employed on RIDOT projects as On-the-Job Training Program (OJT) trainees.

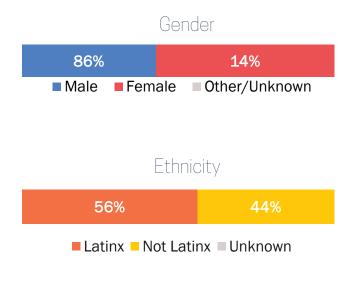
Target Population(s) Served:

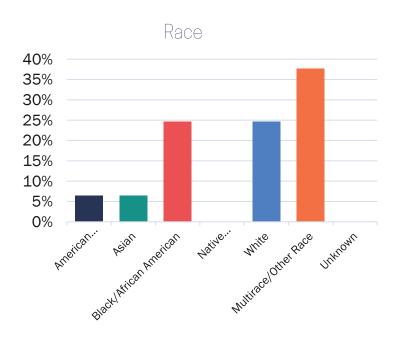
☐ Unemployed/Underemployed Adults ☐ Youth Aged 14-24 ☐ Individuals with Barriers to Employment ☐ Incumbent Workers ☐ Employers ☐ Other

FY2023 Expenditures		
Federal	State	
Administrative	Administrative	
\$123,813	\$24,762	
Federal	State	
Program	Program	
\$276,187 \$55,237		
Total: \$479,999		

FY2023 Performance and Outcomes	
Total Participants Served:	66
Total Participants Completed:	Not reported
Total Participants Still Active:	Not reported
Total Participants Obtaining Credentials:	N/A
Total Participants Entering Employment:	28
Average Placement Wage:	Not reported
Average Cost Per Participant Served:	\$7,273
Total Unique Employers Benefited:	Not reported

FY2023 Participant Demographics





Notes: 1) RIDOT provides a 20% state match for federal funding of the STEP program. 2) The STEP Connect Program focuses on strengthening outreach and recruitment efforts and results in higher administrative costs when compared to overall program costs.



DEPARTMENT OF TRANSPORTATION STEPConnect Program

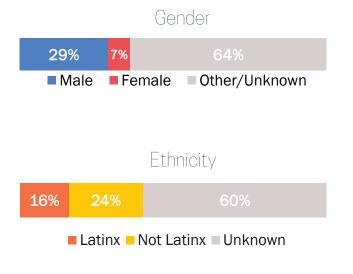
Program Objective(s): Offered by Building Futures to maximize the impact of the STEP program with targeted supports for recruitment and retention efforts among underrepresented populations, including more intensive outreach, engagement, and working directly with the K-12 educational system to raise awareness and offer the necessary supports that enable diverse individuals to prepare for sustainable careers in the highway construction trades.

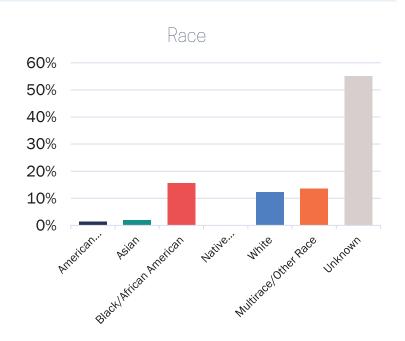
Target Population(s) Served: ☐ Unemployed/Underemployed Adults ☐ Youth Aged 14-24 ☐ Individuals with Barriers to Employment ☐ Incumbent Workers ☐ Employers ☐ Other

FY2023 Expenditures		
Federal	State	
Administrative	Administrative	
\$70,053	\$0	
Federal	State	
Program	Program	
\$12,406 \$ 0		
Total: \$82,459		

FY2023 Performance and Outcomes		
Total Participants Served:	1,400	
Total Participants Completed:	Not reported	
Total Participants Still Active:	Not reported	
Total Participants Obtaining Credentials:	50	
Total Participants Entering Employment:	176	
Average Placement Wage:	Not reported	
Average Cost Per Participant Served:	\$60	
Total Unique Employers Benefited:	Not reported	

FY2023 Participant Demographics





Notes: RIDOT recognized Certificates of Training, Occupational Skills Training recognition, and industry-recognized credentials awarded.



WORKFORCE SOLUTIONS OF PROVIDENCE/CRANSTON WIOA Title I - Adult Program (Providence/Cranston Local Area)

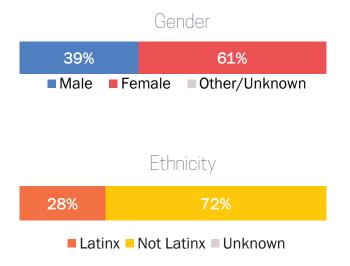
Program Objective(s): The WIOA Title I Adult Program provides employment and training services to individuals aged 18 or older who are legally authorized to work in the United States and registered with the Selective Service (if applicable). The program also provides various services to local employers. The performance and spending below are for services provided in the Providence/Cranston Local Area).

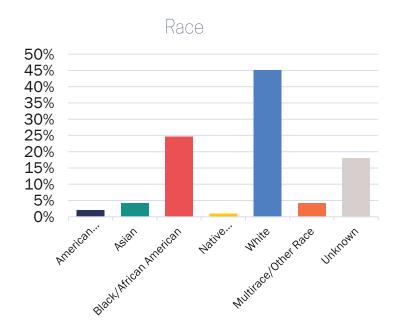
Target Population(s) Served: ⊠ Unemployed/Underemployed Adults □ Youth Aged 14-24 ⊠ Individuals with Barriers to Employment ⊠ Incumbent Workers ⊠ Employers □ Other

FY2023 Expenditures		
Federal	State	
Administrative	Administrative	
\$114,006	\$0	
Federal	State	
Program	Program	
\$927,616	\$0	

Total: \$1,041,622

FY2023 Performance and Outcomes	
Total Participants Served:	93
Total Participants Completed:	46
Total Participants Still Active:	Not reported
Total Participants Obtaining Credentials:	7
Total Participants Entering Employment:	30
Average Placement Wage:	\$31,620
Average Cost Per Participant Served:	\$11,200
Total Unique Employers Benefited:	Not reported







WORKFORCE SOLUTIONS OF PROVIDENCE/CRANSTON

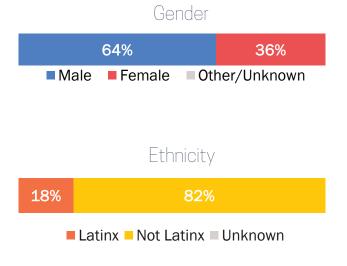
WIOA Title I - Dislocated Worker Program (Providence/Cranston Local Area)

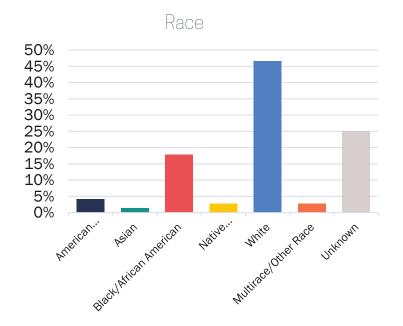
Program Objective(s): The WIOA Title I Dislocated Worker Program provides employment and training services to individuals aged 18 or older who are legally authorized to work in the United States, registered with the Selective Service (if applicable), and who have been terminated or laid off from employment. The program also provides various services to local employers. The performance and spending below are for services provided in the Providence/Cranston Local Area).

Target Population(s) Served: ⊠ Unemployed/Underemployed Adults □ Youth Aged 14-24 ⊠ Individuals with Barriers to Employment ⊠ Incumbent Workers ⊠ Employers □ Other

FY2023 Expenditures		
Federal	State	
Administrative	Administrative	
\$78,138	\$0	
Federal	State	
Program	Program	
\$583,607	\$0	
Total: \$661,745		

FY2023 Performance and Outcomes		
Total Participants Served:	73	
Total Participants Completed:	41	
Total Participants Still Active:	Not reported	
Total Participants Obtaining Credentials:	40	
Total Participants Entering Employment:	81	
Average Placement Wage:	\$41,172	
Average Cost Per Participant Served:	\$9,065	
Total Unique Employers Benefited:	Not reported	







WORKFORCE SOLUTIONS OF PROVIDENCE/CRANSTON WIOA Title I - Youth Program (Providence/Cranston Local Area)

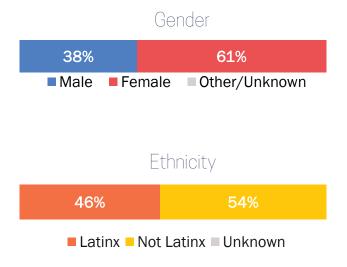
Program Objective(s): The WIOA Title I Youth Program provides education, training, and career services to individuals aged 16 to 24 who are legally authorized to work in the United States and registered with the Selective Service (if applicable). The performance and spending below are for services provided in the Providence/Cranston Local Area).

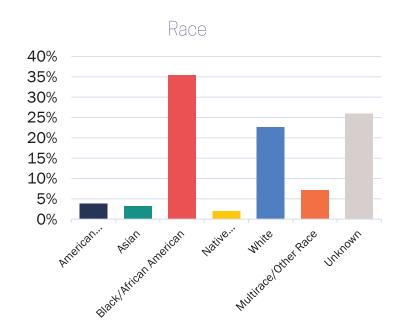
Target Population(s) Served: ☐ Unemployed/Underemployed Adults ☐ Youth Aged 14-24 ☐ Individuals with Barriers to Employment ☐ Incumbent Workers ☐ Employers ☐ Other

FY2023 Expenditures		
Federal	State	
Administrative	Administrative	
\$20,076	\$0	
Federal	State	
Program	Program	
\$1,072,280	\$0	
Total: \$4,000,356		

Total: \$1,092,356

FY2023 Performance and Outcomes		
Total Participants Served:	155	
Total Participants Completed:	97	
Total Participants Still Active:	Not reported	
Total Participants Obtaining Credentials:	61	
Total Participants Entering Employment:	95	
Average Placement Wage:	\$18,484	
Average Cost Per Participant Served:	\$7,047	
Total Unique Employers Benefited:	Not reported	





Page intentionally blank

Page intentionally blank

